

A Great Performance Deserves a Great Stage



THE SHOW IS HOME





LECTIONS 2023

FAMILIES

Mytho	11
Mari	17
Smar	21

PRODUCT CATEGORIES

	Undermount Bowls
36	Stainless Steel
61	Fragranite
72	Ceramic
	Inset Sinks
77	Stainless Steel
97	Fragranite
105	Tectonite
109	Ceramic
	Taps
119	Multifunction Taps
137	Designer Taps
151	Coloured Taps
169	Standard taps
	Hoods
l81	Hob Extractors
193	Hoods
	Appliances
270	Ovens
283	Coffee Machine
287	Wine Cooler
289	Gas Hobs
295	Induction Hobs
301	Waste Management System
309	Kitchen Solutions

ees are inclusive of VAT www.franke.com 2

Years of experience, yet still as curious as children.

At Franke, we have been looking for new solutions and innovations for over 100 years and our attitude has still not changed. In 1911 we combined traditional craftsmanship, precision engineering and a constant pursuit of innovation, three principles that remain at our core.



A story forged in Swiss precision

Our story began at the beginning of the last century as a small sheet-metal business in Rorschach, Switzerland, established by Hermann Franke. Since then, we opened up to the world and inaugurated manufacturing facilities all around the globe that led us to become leaders in the kitchen sinks segment, and home solutions altogether.





Shaping our future

Preserving the environment, shaping the future.

As a company conscious of our responsibilities, we think and act today in the interests of the world of tomorrow. We work hand in hand with our partners, customers and suppliers to create a future where people can not only live but also thrive.

"We believe that sustainability means fairness to future generations" – this quote from Michael Pieper, owner of the Franke Group encapsulates our company ideals. We reconcile economics and ecology and make a proactive contribution towards sustainable development – with long-lasting products, recyclable materials and smart technologies. We use the global sustainable development goals and the United Nations Global Compact (UNGC) as a guide and framework on the path to a climate-neutral future.

Putting people at the heart of our sustainability

The foundation of our new sustainability strategy rests on the three pillars of the environment, employees and the company. When it comes to environment, we focus on the production and lifecycles of our products.

As the market leader, creating reliable and innovative solutions with real added value is both a challenge and a source of motivation.

This exceptional quality enables customers to use our products for more than two decades – conserving resources in the process.

We also feel an immense responsibility towards our employees, of which there are approximately 8700 around the world. Words like appreciation and trust aren't just empty phrases to us, they're deeply embedded in our company's DNA.

We help people to stay healthy and to make their professional aspirations a reality.

Franke is synonymous with diversity, equal opportunities, cohesion and a company culture where people want to give their best and contribute their own ideas.

Good for everyone!

Good for our partners and customers. Good for the planet. Good work.

We believe that sustainability means planning ahead. We see environmental action as an opportunity and this attitude is also reflected in Franke's products.



Less plastic and less waste

Plastic bottles have a particularly stark effect on the environment – around the world, over 1500 bottles end up in the sea every second, with our Vital filter tap, the capsule filter combines activated carbon and a high-tech membrane to reliably remove bacteria, viruses, microplastic, rust, medication residues and hormones. Customers are therefore guaranteed clean drinking water which is equally good for their health and the environment.

Saving water has never been so easy

Another star in Franke's range of products is the Atlas Neo Sensor. This innovative technology allows you to switch the water flow off and back on again even when your hands are covered with soap – in a completely touch-free system. This saves around three litres of water every time you wash your hands and keeps the tap spotless. The sensor will switch off automatically after 30 seconds.





Clean air for maximum energy efficiency

Our hob extractors offer maximum energy efficiency. For example, the extremely powerful Mythos 2gether is classed in the best possible energy efficiency rating A+++ thanks to its innovative and brushless motor.

5 www.franke.com 6



FRANKE HOME SOLUTIONS

Solutions that work together

Our kitchens are places to live, we cook there, eat there, spend time together there, more often than not all at the same time. Having observed how we use our kitchens; we have developed home solutions rather than simple appliances. Our individual products work together in functional systems to enhance your life and thanks to the perfectly matching colours, designs and combinations, are also aesthetically pleasing to the eye. Easier to enjoy every moment.

Food preparation areas

Taps, sinks and waste management systems.

Award-winning, smart, eco-friendly taps perfectly complement elegant, spacious bowls that combined with accessories have everything you need, always at hand. All of the highest quality, highly durable and hygienic materials including our stainless steel or exclusive Fragranite.



(19002)

Hoods

Wall, ceiling, built-in, island.

Every kitchen has their own specific requirements, so we created a range of hoods that have been designed for you with technology, efficiency, lighting and beautiful designs. Discover the available colours, shapes and unique technologies from built-in screens to air purifying systems.

Appliances

Ovens, microwaves, hobs.

When we design our appliances, we do so with you in mind, so that we can offer functional solutions that are easy to use, smart in their features and beautiful to look at.



All prices are inclusive of VAT www.franke.com 8

Inspir

ations

There is no place like home, which is just as unique as we are. Each one with different tastes, preferences and needs. To help you get inspired and create the kitchen environment of your dreams, and to enjoy it every day, we developed three different families of products.

A passion for the best

Mythos

Our premium range. Technology meets design, while even the smallest details are carefully sought-after. This family sets its goal to the highest levels, combining the very essence of functionality with that of beauty.

Maris

Family in the kitchen

A family inspired by families. Cosy and functional, for savouring the heartwarming experience of a family get-together. Maris' philosophy is simple: welcome anyone, anytime with the pride and joy of a homemade dinner.

Smart

Straight to what matters

Essential in its perfection, to jump to what matters the most: bringing joy to your kitchen. A family created to fulfill any need and preference.

Your kitchen, your way, but however you bring joy home, you can count on us.








Bowl: Mythos Masterpiece - BXM 110-68 Tap: Eos Neo - Pull Down Spray Soap Dispenser: Atlas



Hob Extractor: Mythos 2gether - FMY 839 HI



Oven: Mythos - FMY 99 PXS Coffee Machine: Mythos - FMY 45 CM XS Wine Cooler: Mythos - FMY 24 WCR XS Warming Drawer: Mythos - FMY 14 DRW XS





Bowl: Kubus - KNG 110-62 Tap: Icon - Pull Out Spray



Oven: Mythos - FMY 98 PXS Microwave: Mythos - FMY 45 MW XS $\textbf{Coffee Machine:} \ \mathsf{Mythos-FMY}\ 45\ \mathsf{CM}\ \mathsf{XS}$ Warming Drawer: Mythos - FMY 14 DRW BK Black



Hood: Mythos - T-Shelf






Bowl: Mythos - MYX 210-70 Accessory: Rollamat Tap: Vital - Semi-Pro Soap Dispenser: Atlas



Hob: Mythos - FMY 658 I FP BK



Oven: Mythos - FMY 99 HS XS Wine Cooler: Mythos - FMY 24 WCR XS Warming Drawer: Mythos - FMY 14 DRW BK






Bowl: Maris Black Collection - MRG 110-52 Tap: Active - Pull Out Spray Soap Dispenser: Active



Extractor Hob: Maris 2gether - FMA 839 HI



Oven: Maris - FMA 97 P XS Microwave: Maris - FMA 45 MW XS





Bowl: Maris - MRX 210-70 Tap: Active - Swivel Spout



Hood: Maris - FMA 807 BK Hob: Maris - FMA 654 | F BK





Bowl: Orion Tectonite in Polar White - OID 611-94



Hob Extractor: Smart 2gether - FMS 709 HI



Hood: Smart Wall-FSMS WALL F42 BK MATT

Choose a material that's right for you

Shiny or matt; smooth or stone-like, extra-strong or super trendy. Your kitchen can speak volumes about you, so every detail counts. To offer you the chance to create your very own perfect kitchen, our range of materials are designed to please any taste, match any style and resist any endeavor. Discover each material's precision-engineered character and unique benefits to choose the one that suits your needs.





Fragranite

An exceptionally tough material, highly resistant to burns, dents, chips and stains. Pioneered by Franke, it's a unique material with a subtle sheen that is warm to the touch thanks to its 80% of granite. Also, Fragranite treated with Sanitized® reduces bacteria and microbe growth by 99%.

Tectonite


Heat, shock and impact combined with unique design freedom makes Tectonite sinks the ultimate choice for hardworking, stylish kitchens. New technology represents a giant leap forward for synthetic materials, whilst allowing for exciting minimalist designs.





F-Inox Technology

An exclusive Franke coating able to group water molecules and allowing you to dry your sink without ring stains. Manufactured with three layers: Stainless Steel, PVD coating and exclusive nano coating making it highly resistant to scratches, stains and heat up to 350°. It's easy to clean and dry, thanks to the lotus effect, it boasts hydrophobic and oleophobic qualities and has long-lasting durability. A real and long-lasting beauty formula that you can appreciate from our Masterpiece family.



Stainless Steel

Whether you prefer the more reflective qualities of the polished finish or the more subtle look of the silk or brushed finishes, which give a more matt sheen, there is a Stainless Steel solution for you. Any Franke Stainless Steel product is made from premium quality chrome nickel steel, which looks stunning and is highly resistant to staining, rust and corrosion - plus it won't chip, craze, flake, or break. If Stainless Steel is one of the most popular materials in the kitchen, it's for good reason.

PVD Coating

PVD, standing for 'Physical Vapor Deposition', is a coating technology that makes tapware even more resistant to abrasions, scratches and corrosion and offers exceptional aesthetic features as well. A tap treated with a PVD coating even resists UV rays and makes fingerprints less visible in a busy kitchen. Available in different finishes, with chrome remaining the most popular, there are now an array of other stunning finishes to choose from. From solid stainless steel, which combines beauty with durability, Industrial Black, Copper or Gold, you really can find something to suit every style of kitchen





Ceramic

Ceramic sinks have a smooth, impervious surface, which stands up to heat, staining, impacts and resist to all standard household chemicals with ease. Ceramic sinks have been a popular choice for years and create a classic combination with a variety of work surfaces such as wood, glass and granite.

23 All prices are inclusive of VAT www.franke.com 24

Select your perfect sink

Inset sinks



Undermount sinks



Belfast sinks



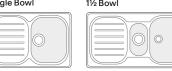
Measuring your cabinet width

It is essential to correctly measure the cabinet width where your sink will be installed. The bowl (or bowls) will need to fit into this space. Each sink in this brochure will show a cabinet size, and your cabinet width needs to be equal to or greater than the stated measurement.

Bowl and drainer configuration

The type and position of your bowl depends on how you intend to use your sink. If you like room to clean large items like grill pans, a larger single bowl may be best for you, or for a multi-functional purpose, you may prefer the versatility of two separate working bowls. The drainer location is also an important consideration. For many sinks you will need to choose the specific version you prefer - with the drainer on the left or right hand side. Conversely, other sinks are reversible which indicates the drainer can be positioned on either side.













LHD or RHD indicates whether the drainer on the sink is found to the left or to the right of the main bowl. LHSB or RHSB for sinks without a drainer but with more than one bowl, this indicates which side the small bowl is positioned.

Plumbing kits





Franke Innov

ation



Hygienic Overflow

Many Franke sinks come with a Hygienic Overflow. Removal of the logo plate reveals the overflow aperture for hygienic cleaning.



4-in-1 tap features a child safety function and filter warning light, while the Omni is the world's first mechanical 4-in-1 tap. See page 120.



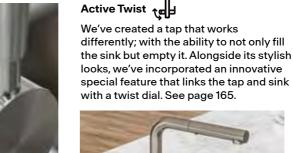


The Slimfix® technology has enabled Franke designers to reduce the width, depth and profile of the outer rim, resulting in a sink virtually flush with the worktop.



A patented push-button system from Franke, the pop-up waste enables you to conveniently empty the bowl without putting your hands in the sink.

Push-button pop-up waste



Instant Boiling Water Taps

The electronically controlled Minerva



Andy Chef

This compact holder includes a wooden chopping board, a professional chef knife and a strainer bowl and fits perfectly with our Box BXX range of sinks. See page 315.



This handy accessory can be used to drain glasses or crockery, but also doubles as a trivet to protect the work surface from hot, heavy cookware straight from the oven, hob or grill.

Franke Rollamat

Box Center

Kitchen accessories become part of the sink unit and easily accessible. These large bowls are available as inset/flushmount and undermount options, see pages 45





COMPATIBLE SINKS	SIZE (mm)	FUN No.	PRICE
MYX	267x424	112.0591.081	£95
BFG	298x410	112.0256.867	£95
	361x330	112.0075.642	£95
	400x400	112.0050.988	£95
	468x420	112.0030.882	£95
	468x440	112.0080.355	£95
FSG	220x400	112.0520.938	£96
	MYX BFG	MYX 267x424 BFG 298x410 361x330 400x400 468x420 468x440	MYX 267x424 112.0591.081 BFG 298x410 112.0256.867 361x330 112.0075.642 400x400 112.0050.988 468x420 112.0030.882 468x440 112.0080.355

Taps worth talking about



Get instant 100°C water at your fingertips, straight from your kitchen tap, with Franke boiling water taps. Perfect for making drinks or getting meals underway in a flash, they combine safety, stylish design and cutting-edge technology.



Our wonderful range spans the entire spectrum of design, from traditional to contemporary. Many have features to simplify meal preparation and kitchen tasks so that the everyday can become wonderful



Our Vital and FilterFlow taps deliver hot, cold and filtered water in high style. No need to buy bottled water and you can even do your bit for the environment.

If your property has a low pressure water system you will need to check the flow rating of the taps before you make a purchase. If you install a tap with a low flow rating into a low pressure water system you may be disappointed with the flow of water from your tap. In these instances it will be difficult to achieve a suitable mixed flow of water through the tap as the cold mains water is delivered at a higher pressure and will overpower the weaker hot water pressure.

If you have a high pressure system in your home, such as a combi-boiler or pumped system, you should be able to choose from the full range of taps in our range. We recommend that your plumber or installer checks the water pressure in your home before making a purchase.



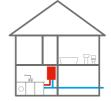
27

This symbol indicates the tap will work with a low pressure system, delivering at least 4 litres per minute of hot water at 0.3 bar pressure.



Low pressure (Gravity-fed system)

You have a cold water tank in your attic and a hot water tank in your airing cupboard. You should choose taps which state they are suitable for a low pressure system.



High pressure (Combi-boiler

You have a boiler unit but no hot water cylinder. The boiler unit is usually found in the kitchen and delivers hot water on demand. You should be able to choose from most of our taps.



High pressure (Pumped system)

You have a hot water cylinder with an expansion vessel on top (often called Megaflo), usually found in the airing cupboard, but you do not have a cold water tank. You should be able to choose any of our taps.

All prices are inclusive of VAT

The sinks in the pictures do not have mixer holes. The exact position can be seen from the technical drawing next to the picture

Optional

FLUSHMOUNT



SLIM









UNDER-GLUED



ACCES- COMPLETE WITH ACCESSORIES Product supplied with accessories included

Taps

FILTERED WATER TAPS No need to buy bottled water and you can do your bit for the environment.

POP-UP SINK WASTE Removable remote

control for opening and closing the drain. Check for the presence of a second hole.



INSTANT BOILING WATER TAPS Instant 100°C

WASTE DISPOSER For easier disposal of



UNDERMOUNT

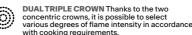
TAP WILL WORK WITH LOW PRESSURE

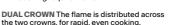


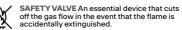
SWIVEL SPOUT

Gas Hobs

PULL OUT NOZZLE







off the gas flow in the event that the flame is accidentally extinguished

INTEGRATED ELECTRONIC IGNITION

Gas ignition device integrated into the knob Enables gas to be lit with no need for additio



LOWERED COOKING SURFACE The cooker top and burners are recessed into the kitchen worktop, for the flattest possible surface.

KEEP WARM This function keeps food hot

after cooking so it can be served at the perfect temperature, and enables liquids to evaporate

COOKASSIST This function enables all food types to cooked fully automatically.

AUTO BREAD This function automatically

selects the best baking method and ideal temperature for all bread types.

BREAD For baking breads of different types and sizes. It is preferable to use the shelf on the

AUTO DESSERT This function automatically selects the best baking temperature and mode for any type of dessert (biscuits, sponge cakes, taste of the second sec

PROVING For optimal leavening of sweet or

DEFROSTING To speed up food defrosting

FAST PREHEATING For rapidly preheating the

savoury doughs and mixtures

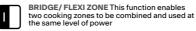


CAST IRON GRILLS Solid and nondeformable cast iron grilles ensure a stable, robust support surface, as well as lending the hob an elegant, professional appearance.



KNOBS Available in various finishes, the worktop knobs can be matched to the ovens, for a perfectly coordinated look

Induction hobs





COOKASSIST/ SPECIAL FUNCTIONS With

CAST IRON GRILLS Solid and non-deformable cast iron grilles ensure a stable, robust support surface, as well as lending the hob an elegant,



MELTING This function brings food to an ideal melting temperature without risk of burning SIMMERING This function maintains a low temperature, enabling food to be cooked for long periods with no risk of burning. Ideal for long



GRILLING This function is designed for grilling food according to thickness. When the ideal temperature for adding the food is reached, the hob emits an acoustic signal. The hob their



MOKA A function designed for use with a moka

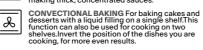


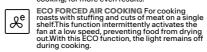
PAN FRYING Function for preheating an empty pan, or a pan containing seasoning

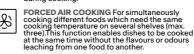
Ovens




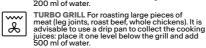
















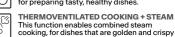
COMBINED GRILL + MICROWAVE To cook

TURBO GRILL For perfect results, combining

COMBINED TURBO GRILL + MICROWAVE



STEAM COOKING This function enables food to be cooked exclusively using steam for preparing tasty, healthy dishes.



on the outside and soft on the inside MULTICOOKING This function allows up to



PIZZA COUNTRY This cooking mode delivers the most heat in the lower part of the oven, whilst simultaneously delivering heat above, imitating the heat distribution of a wood-fired



QUICK COOKING The most powerful function. It can be used ahead of any type of cooking in order to rapidly reach the selected temperature, before proceeding with the desired cooking function.

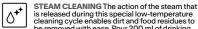




TOP COOKING (for gas ovens)
This function can be used for putting the
"finishing touches" on cooking. Also ideal for
baking and browning.



BOTTOM COOKING



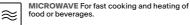
is released during this special low-temperature cleaning cycle enables dirt and food residues to be removed with ease. Pour 200 ml of drinking water into the bottom of the oven and activate the function for 35 minutes at 90°C. Activate the function when the oven is cold, and leave to cool for 15 minutes at the end

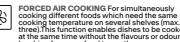
Microwave

Hoods

00:00

DIGITAL DISPLAY





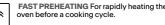




CONTINUOUS VENTILATION 24 h

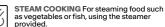


SPEED NUMBER + INTENSIVE



the action of a grill and a fan oven







AUTO FORCED AIR + MICROWAVE COOKING For rapid oven cooking and optimal results. Use pans that are oven and microwave




COOKASSIST/ SPECIAL FUNCTIONS With this function, the pre-set cooking modes can be activated, enabling the ideal power level to be selected, for perfect results every time.

TIMER FILTER FUNCTION

www.franke.com 28

3= 3± 4±



Service and supportwe're here to help.

At Franke, we design and manufacture all our products to work exceptionally well and last for many, many years to come.

And to help keep it that way, our expert team are always on hand to service and repair your boiling water taps, waste disposal units and cooker hoods, both in or out of warranty.

Offering UK-wide coverage, our technicians can visit any location at your convenience; doing whatever is needed to get things up and running again as soon as they can.

What's more, our Manchester-based consumer care team can provide further After Care service, with spare parts available from our Central Services website.

Guaranteed peace of mind

We're so confident in the quality of our products, that every Franke sink is guaranteed for 50 years, while our waste disposal units are covered for 10 years - more than any other brand.

In addition, all our sinks are fully compliant with BS EN13310 and all our manufacturing processes are ISO9001 certified.

Franke taps are guaranteed for 1 year on the finish (5 years for Stainless Steel taps) and 5 years on valve mechanisms and working parts. The guarantee on filtered and instant boiling water taps is shown on the relevant page.

Franke Appliances & Hoods are guaranteed for 2 years. The guarantee covers the cost of parts and labour in the event of a breakdown, caused by mechanical or electrical failure of the appliance.











Sinks Overview

Stainless Steel **Bowl Sinks**



JEV BXM 210/110-40 p. 39

MYTHOS

NEW BXM 210/110-50 p. 39





BWX 120 41-27 p. 46

MQX 110 82 p. 44

BXX 110 40 p. 47



MQX 110 50 p. 44



BXX 110 16 p. 47

















£3








LAX 110 50-41 p. 57

BXX 110 50 p. 47

BXX 160 34-16 p. 47

Fragranite **Bowl Sinks**



























KBK 160 p. 74

Stainless Steel **Inset Sinks**







BWX 220 110-27 p. 82 BWX 220 54-27 p. 82































AGX 611-78 p. 91

0 0

MRX 260 34-19 p. 86







Fragranite Inset Sinks

Ceramic **Inset Sinks**















UBG 611-86 p. 100

AZG 611-78 p. 104





AZG 651 p. 104

UBG 611-100 p. 100



UBG 651 p. 100



ELK 611 p. 111







ELK 651 p. 111

00

. 0

0 0



AZG 621 p. 104





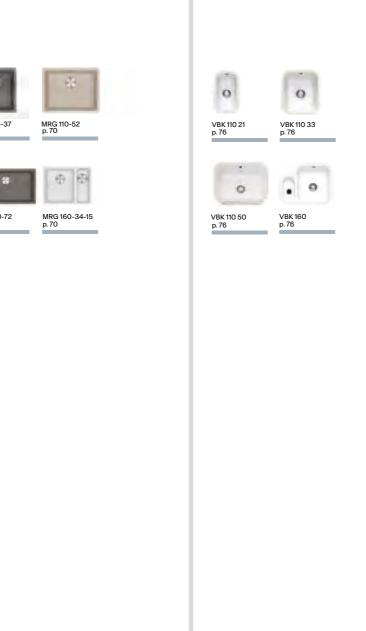


Sinks Overview Fragranite **Bowl Sinks** Stainless Steel Ceramic Stainless Steel Tectonite **Bowl Sinks Inset Sinks Bowl Sinks Inset Sinks** MYX 110 16 p. 51 MYX 110 34 p. 51 MYX 110 45 p. 51 STX 621-E p. 83 MYX 210 34 p. 83 MYX 210-45 p. 84 MYX 110 55 p. 51 MYX 110 70 p. 51 MYX 160 34-16 p. 51 MYX 210-55 p. 84 MYX 210-70 p. 84 MYX 160 50-16 p. 51 MYX 120 34-34 p. 51 0 0 0 MRX 110-34 p. 55 MRX 110-19 p. 55 MRX 110-45 p. 55 VBK 110 21 p. 76 VBK 110 33 p. 76 MRG 110-37 p. 70 MRG 110-52 p. 70 . 0 0 VBK 110 50 p. 76 MRX 110-55 p. 55 MRX 110-70 p. 55 NEX 211 p. 88 MRX 120 34-34 p. 55 MRG 110-72 p. 70 MRG 160-34-15 p. 70 MRX 211 p. 89 MRX 251 p. 89 MRX 160 34-19 p. 55




MYTHOS

MARIS







VBK 710 p. 116

Ceramic


Inset Sinks

VBK 720 p. 116



Stainless Steel Undermount

Mythos Masterpiece	39
Maris Quiet	43
Box Center	45
Вох	47
Mythos	51
Maris	55
Largo	57
Ariane	59




Mythos Masterpiece

Your latest work of art.



Showing off your creative side doesn't have to stop at the bowl as the Mythos Masterpiece collection also includes our Atlas Neo and Eos Neo taps plus the Atlas soap dispenser in the same trio of metallic finishes. Match components in the same shade for a perfectly aligned look. Or mix things up to create a combination that's uniquely yours. You can also take your pick from our range of matching components, with waste kits, push knobs, overflows, air switches and food waste disposer flanges available in the same metallic shades - available at Central Services on 01782 599258.





EOS Neo with pull down spray. See page 155





Atlas Soap Dispenser. See page 154

Match components in the same shade for..



Push Knob



Overflow



Waste Kit



Rollamat



Strainer

Exclusive to the Mythos Masterpiece bowls









Long



Heat

Giving the BXM bowl a thoroughly modern makeover, the Mythos Masterpiece collection adds three contemporary colour choices; beautifully blending exceptional aesthetics with uncompromising quality and allowing consumers the freedom to create a look like no other. On top of the durable Stainless Steel body's in on-trend metallic colours, we have a layer of our innovative F-lnox Technology. This unique coating not only helps to prevent fingerprints and marks, but also makes the bowl easier to clean. For further protection, every bowl is also supplied with a coordinating wire grid. Perfectly matching your chosen finish to stop pots and pans scratching the bottom of the bowl, preserving its looks longterm.

All prices are inclusive of VAT www.franke.com 38

























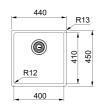
Includes colour coordinated bottom grid



Recommended Product

Plumbing Kit Siphon 1£27 **Suggested WDU** Turbo Elite TE-75 see page 307

BXM 210/110-40





+ Semi-Integrated Waste 127.0674.537

+ Semi-Integrated Waste 127.0672.129

+ Semi-Integrated Waste 127.0674.363

+ Semi-Integrated Waste 127.0674.362

Anthracite

Anthracite

£1225

Copper

£1225

Gold

£1126











MYTHOS









Includes colour coordinated bottom grid

INOX

01 02 03 04

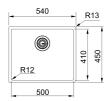






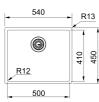


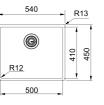
BXM 210/110-50





Turbo Elite TE-75 see page 307





Dimensions 725x450mm

Bowl 685x410x200mm

Installation Utilise template

+ Semi-Integrated Waste 127.0674.440 £1435

Recommended Product

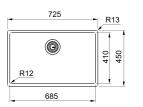
+ Semi-Integrated Waste 127.0674.535

BXM 210/110-68

Plumbing Kit

Siphon 1£27 Suggested WDU Turbo Elite TE-75 -

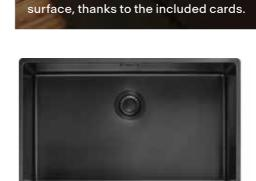
see page 307



Copper

+ Semi-Integrated Waste 127.0674.533 £1435





Get exactly what you need the with our Mythos

Masterpiece Premium Pack. This bundle includes the BXM 210/110-68 Anthracite bowl, the compatible Chopping Boar and the dedicated Modular Bottom Grid. This latter accessory

comes in handy for its extreme flexibility: use it as further

protection or turn it into the best space-saving crockery drying



- Push knob pop-up waste
- Slim-Top, Flushmount or Undermount installation options

Included Accessories



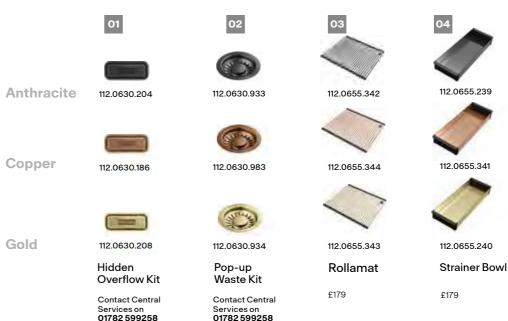
Why not mix and match with our Atlas or Eos tap range

sinks? See page 153

Suggested accessories for the BXM range

Anthracite Premium BXM 210/110-68

127.0676.885 £1925



overflow kits 39 All prices are inclusive of VAT www.franke.com 40

Maris Quiet Bowl

The new size of silence.



Our newest and extra-large stainless-steel Maris Quiet bowl has been designed for you to experience silence and quietness while still going big with your cooking skills and imagination.

This wide single bowl is in fact equipped with our exclusive Quiet Pad System, a double coating pad that reduces noise by 20%. And for you to savour cooking in maximum tranquility, hygiene and safety, the new Maris Quiet comes with an easy-cleaning basket strainer which collects waste.



lt dreams big Big bowl version measures 82 cm.



Silent and beautiful

Equipped with our invisible Quiet Pad anti-noise system to reduce noise up to 20 dB.



Hygienic and safe

Big 7" Waste Kit with basket strainer waste.



Everything flows

Continuous flow of water thanks to the waste collection.



Maris Quiet







50 YEARS GUARANTEE

Maris Quiet MQX 110 50 122.0694.478 £550

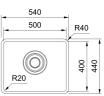






Dimensions 540x440mm Installation Utilise template Bowl 500x400x188mm

Recommended Product Plumbing Kit Included Suggested WDU Turbo Elite TE-50 - see page 307











JUMBO SIZED BOWL

Maris Quiet MQX 110 82 122.0694.480 **£660**

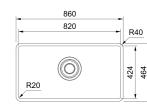






Dimensions 860x460mm Installation Utilise template Bowl 820x420x190mm

Recommended Product Plumbing Kit Included Suggested WDU Turbo Elite TE-50 - see page 307




Suggested Accessories



Please see page 311 to select a combination of accessories.













43 All prices are inclusive of VAT www.franke.com 44

Box Center



Also available in inset/flushmount models - see page 81



45



Pescara Semi-Pro XL

MYTHOS





Matt Brushed



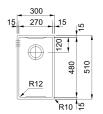






Recommended Product Plumbing Kit Siphon 1£27 Suggested WDU Turbo Elite TE-75 - see page 307

BWX 220 110-27 127.0579.584 £847











01 02 03 04 05 06 07









Matt Brushed



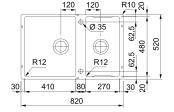




Dimensions 820x520mm Installation Download cut out file Bowl 410x480x200mm /270x480x200mm

Recommended Product Plumbing Kit Siphon 2£39 Suggested WDU Turbo Elite TE-75 - see page 307

BWX 120 41-27 122.0579.480 Reversible £1599









Strainer Bowl









Wire Rack



Chopping

Board





Knife Holder

Knife set

All prices are inclusive of VAT









Matt Brushed













Matt Brushed























Recommended Product Plumbing Kit Siphon 1£27 Suggested WDU Turbo Elite TE-50 - see page 307

BXX 110 16 127.0371.512



Dimensions 440x450mm Installation Utilise template Bowl 400x410x200mm

Recommended Product Plumbing Kit Siphon 1£27 Suggested WDU Turbo Elite TE-50 - see page 307

BXX 110 40 127.0369.215 £399

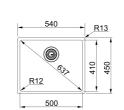


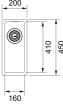
Dimensions 540x450mm Installation Download cut out file Bowl 500x410x200mm

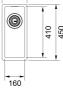
Recommended Product Plumbing Kit Siphon 1£27 Suggested WDU Turbo Elite TE-50 - see page 307

BXX 110 50 127.0369.282 £424





















50 YEARS

Matt Brushed








Dimensions 580x450mm Installation Utilise template Bowl **540x410x200mm**

Recommended Product Plumbing Kit Siphon 1£27 Suggested WDU Turbo Elite TE-50 - see page 307

BXX 110 54 127.0371.513 **£436**

01 02 03 04 05

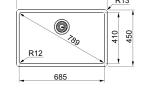






Dimensions 725x450mm Installation Utilise template Bowl 685x410x200mm **Recommended Product**

Siphon 1£27 Suggested WDU Turbo Elite TE-50 - see page 307





Matt Brushed



MARIS

50 YEARS









Plumbing Kit







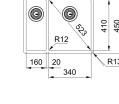






Recommended Product Plumbing Kit Siphon 2 £39 Suggested WDU Turbo Elite TE-50 - see page 307

BXX 160 34-16 LHSB 127.0369.916 £567





Suggested Accessories



£96

Rollamat 44 112.0080.355

Matt Brushed



Strainer Bowl

112.0394.981

£144

Mobile Drainer

£132

112.0188.651





Board

£93



Andy Chef Please see page 312 for more information 112.0539.134 112.0619.946 £316

Mythos

Bowls

Precision is more than a detail



With the sophisticated design of Mythos bowls, they integrate themselves perfectly in all environments to satisfy different space and style needs.

With its silhouette created to surprise and enchant, this bowl knows how to unite refined elegance and high functionality so much so it won the IF Design Award 2020.


The variation in its radius enhances its minimalistic characteristics; the extremely fine rim naturally highlights its surfaces; the detailed precision in details is easy on the eye, yet satisfies the desire for practicality and efficiency.

Superior quality certified by Franke's centennial tradition.



Extremely fine rim

The exclusive 6mm border marvellously frames the new Mythos sink, creating a seamless surface.



Different Radii

The upper radius is 25 mm, while the bottom of the bowl radius is 10mm: unique features, that at the same time give its form both beauty and optimal functionality for cleaning the sink.



Waste covers

The flush brushed steel cover integrates itself within the Mythos sink, elegantly hiding waste to ensure maximum formal cleanliness



Accessories

Every detail is designed to make each gesture simple. Creativity and functionality:
The secret of Mythos accessories.

All prices are inclusive of VAT www.franke.com 50

Mythos



Also available in inset/flushmount models - see page 83

Suggested Accessories



Rollamat 112.0591.081 £96

51



Stainless Steel Strainer Bowl 112.0659.398



Mobile Drainer 112.0602.288 £128



112.0591.082 £128



115.0625.187 Icon Swivel Spout Matt Black All prices are inclusive of VAT







Matt Brushed













Matt Brushed













50 YEARS

Matt Brushed











Matt Brushed







Dimensions 200x440mm Installation Download cut out file Bowl 160x400x150mm

Recommended Product Plumbing Kit Siphon 1£27 Suggested WDU Turbo Elite TE-50 - see page 307







Recommended Product Plumbing Kit Siphon 1£27 Suggested WDU Turbo Elite TE-50 - see page 307







Recommended Product Plumbing Kit Siphon 1£27 Suggested WDU Turbo Elite TE-50 - see page 307

MYX 110 45 122.0606.949 £475

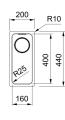


Dimensions 590x440mm Installation Download cut out file Bowl 550x400x200mm

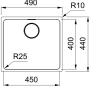
Recommended Product Plumbing Kit Siphon 1£27 Suggested WDU Turbo Elite TE-50 - see page 307

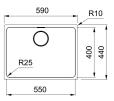


01 02 03 04















Matt Brushed

















Matt Brushed




























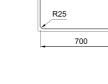




Recommended Product Plumbing Kit Siphon 1£27 Suggested WDU Turbo Elite TE-50 - see page 307

MYX 110 70 122.0607.061 **£640**





RHSB

LHSB

RHSB

LHSB

Mythos

Dimensions 555x430mm Installation Download cut out file Bowl 340x400x200mm/ 160x400x150mm

Recommended Product Plumbing Kit Siphon 2£39 Suggested WDU Turbo Elite TE-50 - see page 307

MYX 160 34-16 LHSB 122.0607.062 RHSB 122.0607.063 £664





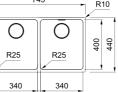
160x400x150mm **Recommended Product Plumbing Kit**

Bowl 500x400x200mm/

Siphon 2 £39 Suggested WDU Turbo Elite TE-50 - see page 307



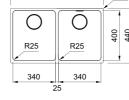




MYX 120 34-34 122.0607.085 **£773**

Plumbing Kit
















Dimensions 745x440mm

Installation Download cut out file Bowl 340x400x200mm/ 340x400x200mm **Recommended Product**













Matt Brushed













Matt Brushed





















MARIS



Matt Brushed







Recommended Product Plumbing Kit Siphon 1£27 Suggested WDU Turbo Elite TE-50 - see page 307

MRX 110-19 122.0553.879 £229





Recommended Product Plumbing Kit Siphon 1£27 Suggested WDU Turbo Elite TE-50 - see page 307

MRX 110-34 122.0531.850 £311





Recommended Product Plumbing Kit Siphon 1£27 Suggested WDU Turbo Elite TE-50 - see page 307

MRX 110-45 122.0553.943





Recommended Product Plumbing Kit Siphon 1£27 Suggested WDU Turbo Elite TE-50 - see page 307

MRX 110-55 122.0553.947 **£414**



Also available in inset/flushmount

models - see page 85





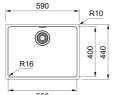




Bowl 450x400x180mm

£333





All prices are inclusive of VAT







50 YEARS

Matt Brushed

Matt Brushed





Dimensions 740x440mm Installation Utilise template Bowl 700x400x180mm

Recommended Product Plumbing Kit Siphon 1£27 Suggested WDU Turbo Elite TE-50 - see page 307

Dimensions 745x440mm

340x400x180mm

Recommended Product

Turbo Elite TE-50 - see page 307

Installation Utilise template Bowl 340x400x180mm/

MRX 110-70 122.0531.911 £494



700

Maris

50 YEARS

MARIS



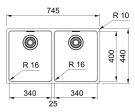


MRX 120 34-34 122.0531.853 £563

Plumbing Kit

Siphon 2£39 Suggested WDU











All-In

Matt Brushed

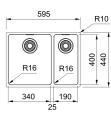




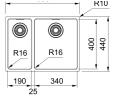
Recommended Product Plumbing Kit Siphon 2£39 Suggested WDU Turbo Elite TE-50 - see page 307

MRX 160 34-19 LHSB 122.0553.949 RHSB 122.0570.242





RHSB



LHSB

Suggested Accessories



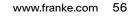
Please see page 311 to select

a combination of accessories.

Rollamat 40 112.0050.988 £96



Mobile Drainer (342x430mm) 112.0188.651 £132



Largo

Largo

-R50

_ 300







Silk





























57















All-In Please see page 311 to select a combination of accessories.

Rollamat 40 112.0050.988 £96

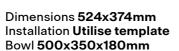


Mobile Drainer (342x430mm) 112.0188.651 £132



Mobile Drainer (333x417mm) 112.0188.653

£132



Dimensions 470x415mm

Bowl 445x390x175mm

Recommended Product

Plumbing Kit

Suggested WDU

Siphon 1£27

LAX 110 45

01 02 04

£304

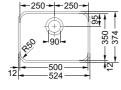
122.0066.736

Installation Utilise template

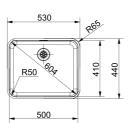
Turbo Elite TE-50 - see page 307



LAX 110 50 122.0181.453 **£388**







Dimensions 530x450mm Installation Utilise template Bowl 500x410x175mm

Recommended Product Plumbing Kit Siphon 1£27 Suggested WDU Turbo Elite TE-50 - see page 307

LAX 110 50-41 122.0250.208 £404





Silk











Silk















Recommended Product Plumbing Kit Siphon 2 £39 Suggested WDU Turbo Elite TE-50 - see page 307

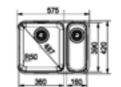
LAX 120 45-30 RHSB 122.0156.343 £493

Dimensions 575x420mm

Bowl 360x390x175mm/ 160x390x120mm

Installation Utilise template

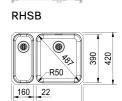




Recommended Product Plumbing Kit Siphon 2 £39 Suggested WDU Turbo Elite TE-50 - see page 307

LAX 160 36-16 LHSB 122.0156.345 RHSB 122.0156.346 £507





572

795

LHSB

Dimensions 795x440mm Installation Download cut out file Bowl 360x390x175mm/ 360x390x175 mm

Recommended Product Plumbing Kit Siphon 2 £39 Suggested WDU Turbo Elite TE-50- see page 307

LAX 120 36-36 122.0156.181 £511















All prices are inclusive of VAT

Ariane

Ariane



































Silk





Recommended Product Plumbing Kit Siphon 1£27 Suggested WDU Turbo Elite TE-50 - see page 307

ARX 110 17 112.0154.911 £224





Recommended Product Plumbing Kit Siphon 1£27 Suggested WDU Turbo Elite TE-50 - see page 307



ARX 110 17D 112.0154.958 **£299**

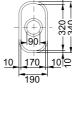


Installation Utilise template Bowl 330x350x160mm

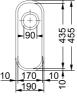
Recommended Product











01 02



Plumbing Kit Siphon 1£27 Suggested WDU Turbo Elite TE-50 - see page 307



Suggested Accessories



All-In Please see page 311 to select a combination of accessories. 59



Rollamat 40 112.0050.988 £96







50 YEARS

Silk













Silk

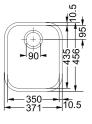






Recommended Product **Plumbing Kit** Siphon 1£27 **Suggested WDU** Turbo Elite TE-50 - see page 307

ARX 110 35 122.0154.915 £299



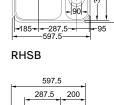


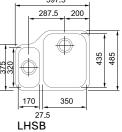
Dimensions 598x485mm Installation Utilise template Bowl 350x435x175mm/ 170x320x120mm

Recommended Product Plumbing Kit Siphon 2 £39 Suggested WDU Turbo Elite TE-50 - see page 307

ARX 160 LHSB 122.0154.926 RHSB 122.0154.935 £449





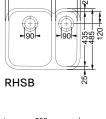


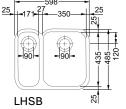


Recommended Product Plumbing Kit Siphon 2£39 Suggested WDU Turbo Elite TE-50 - see page 307













Fragran ite Under mount

63 65 Fresno Kubus Maris



Fresno












FSG 111 Reversible















Polar White 135.0633.439 **£600**

Stone Grey 135.0633.437

135.0633.440 £600

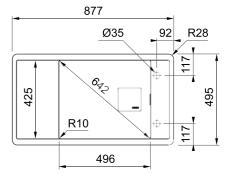
£600 **Matt Black**

Please note:


We would recommend that side lever style taps are fitted with this sink, given the position of the tap platform.

Dimensions 860x458mm Installation See instruction booklet Bowl 500x425x215mm

Recommended Product Plumbing Kit Siphon 1£27 Suggested WDU Turbo Elite TE-75 - see page 307



Included Accessories



Rollamat FSG

Suggested Accessories



Stainless Steel Strainer Bowl 112.0066.060 £144




115.0653.371 Active L Spout Dual Spray Pull Out Tap in Matt Black







Kubus



Suggested Accessories



Rollamat 112.0256.867 £96

65



Stainless Steel Strainer Bowl 112.0066.060 £144



KNG Chopping Board 112.0654.748 £82



115.0669.210 Atlas Neo Sensor Tap in Industrial Black



 $\stackrel{450}{\longleftrightarrow}$

MYTHOS

01 02 03

50 YEARS GUARANTEE



KNG 110 37

Dimensions 410x460mm Installation Utilise template Bowl 370x420x200mm


Recommended Product Plumbing Kit Siphon 1£27 Suggested WDU Turbo Elite TE-75 - see page 307



Dimensions 560x460mm Installation Utilise template Bowl 520x420x200mm

Recommended Product Plumbing Kit Siphon 1£27 Suggested WDU Turbo Elite TE-75 - see page 307





Dimensions 760x460mm Installation Utilise template Bowl 620x420x200mm

Recommended Product Plumbing Kit Siphon 1£27 Suggested WDU Turbo Elite TE-75 - see page 307

We would recommend that side lever style taps are fitted with this sink, given the position of the tap platform.

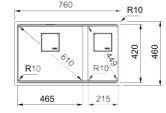




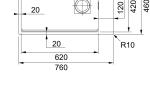
KNG 120 62

Dimensions 760x460mm Installation Utilise template Bowl 464x420x200mm/ 214x420x200

Recommended Product Plumbing Kit Siphon 2 £39 Suggested WDU Turbo Elite TE-75 - see page 307



All prices are inclusive of VAT www.franke.com 66





Polar White 125.0633.731

Stone Grey

Matt Black

Polar White 125.0633.725

Stone Grey

Matt Black

Polar White 125.0633.721

Stone Grey

Matt Black

125.0633.723

125.0630.443

£636

£636

£636

125.0630.442

125.0633.728

£584

£584

£584

125.0630.441

125.0633.733

£514

£514








Fragranite Maris Bowl

Spectacularly big.



A bowl that satifies all round

Guests are about to arrive, dinner is set, the show is almost on, but you need space to unleash your creativity and be organised. And here's when the Maris Fragranite Bowl comes to the rescue. It is so spectacularly big that can easily fit baking trays, pots and pans to be washed with maximum ease. Plus, it is made of our exclusive Fragranite, a material able to last a lifetime, resist heat, easy to sanitise and that incorporates silver ions to help prevent bacteria growth.



Match to your kitchen

The Maris Fragranite bowl is the ultimate improvement to your kitchen. Our products offer modern looks, clever functions and plenty of space – they combine design and functionality. With a Maris bowl you have a product that simply fits and creates a lot of pleasure and convenience.



A perfectly finished bowl

Our bowls are beautifully designed minimalist objects that will blend into your kitchen and simply belong. Moreover, the bowls are offered with a drain cover and hidden overflow.



Delightfully long-lasting

The bowl includes quartz, one of the hardest materials known to man, and is resistant to temperatures up to 280° C*. It's also resilient to impact and thermal shock, and also scratch-resistant.

Amazingly hygienic

What would a bowl be if it wasn't easy to clean? Our bowls are simple to wash and particularly hygienic because they are enhanced with Sanitized, a material that contains silver ions that reducethe growth of bacteria and microbes by 99%.



All prices are inclusive of VAT www.franke.com 68



Maris



Suggested Accessories



All-In Please see page 311 to select a combination of accessories.



Rollamat 40 112.0050.988.867



Mobile Drainer 112.0188.651 £132



115.0653.371 Active L Spout Dual Spray

Pull Out Tap in Matt Black









Matt Black waste kits are available to purchase from Central Services.

Return the waste contained in the sink box to Central Services for a refund. For full details, see page 30.

MARIS



Dimensions 403x433mm Installation Utilise template Bowl 370x400x200mm

Recommended Product Plumbing Kit Siphon 1£27 Suggested WDU Turbo Elite TE-75 - see page 307







£464 Oyster 135.0688.502 £464

Polar White

Coffee 135.0688.501

135.0688.500 £464





Polar White

135.0688.505 £525



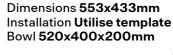
MARIS

01 02 03

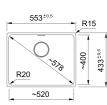








Recommended Product Plumbing Kit Siphon 1£27 Suggested WDU Turbo Elite TE-75 - see page 307





Oyster 135.0688.507 £525





MARIS

01 02

03

50 YEARS GUARANTEE

 $\stackrel{800}{\longleftrightarrow}$

600

50 YEARS GUARANTER

MRG 110-52

MRG 110-37

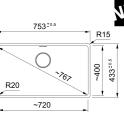












£621 Coffee 135.0688.511 £621 Oyster 135.0688.512




Polar White LHSB 125.0688.515

RHSB125.0688.520

LHSB 125.0688.516

Polar White 135.0688.510



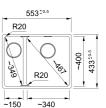




MRG 160 34-15

Dimensions 560x440mm Installation Utilise template Bowl 340x400x200mm/ 150x400x150mm

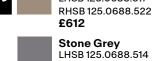
Recommended Product **Plumbing Kit** Siphon 2 £39 Suggested WDU Turbo Elite TE-75 - see page 307



RHSB








£612

Coffee



Matt Black LHSB 125.0688.518 RHSB 125.0688.523 £612






Ceramic Under mount

Kubus 75 Franke by V&B

Ceramic sink measurements may vary +/-1% due to the firing process. We recommend that the sink should be used as a template in all cases.

Extended flange required if installing a waste disposal unit*- see page 307

Kubus





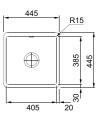
MARIS



Dimensions 445x445mm Installation Utilise template Bowl 405x385x175mm

Recommended Product
Plumbing Kit
Siphon 1 £27
Suggested WDU
Turbo Elite TE-75
- see page 307







KBK 110 40



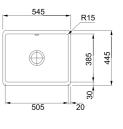




Dimensions **545x445mm** Installation **Utilise template** Bowl **505x385x185mm**

Recommended Product
Plumbing Kit
Siphon 1 £27
Suggested WDU
Turbo Elite TE-75
- see page 307







KBK 110 50





 $\stackrel{600}{\longleftrightarrow}$

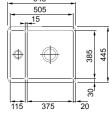
KBK 160



Dimensions 545x445mm Installation Utilise template Bowl 375x385x185mm/ 115x385x115mm

Recommended Product Plumbing Kit Siphon 2 £39 Suggested WDU Turbo Elite TE-75 - see page 307





Suggested Accessories



Rollamat 40 112.0050.988

^{*}NB: Batch feed WDU's are not compatible with ceramic sinks.

Franke by V&B



*NB: Batch feed WDU's are not compatible with ceramic sinks.

Suggested Accessories



Rollamat 40 112.0050.988



Villeroy & Boch















MARIS









MARIS

MARIS







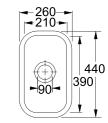






Recommended Product Plumbing Kit Siphon 1£27 Suggested WDU Turbo Elite TE-75 - see page 307

VBK 110 21 126.0381.816 £435

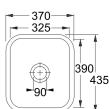


Gloss White

Dimensions 370x435mm Installation Utilise template Bowl 325x390x175mm

Recommended Product Plumbing Kit Siphon 1£27 Suggested WDU Turbo Elite TE-75 - see page 307

VBK 110 33 126.0381.820 £562

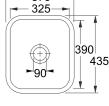


Gloss White

Dimensions 550x440mm Installation Utilise template Bowl 500x390x200mm

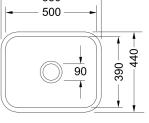
Recommended Product Plumbing Kit Siphon 1£27 Suggested WDU Turbo Elite TE-75 - see page 307

VBK 110 50 126.0381.823 £634



550

Gloss White

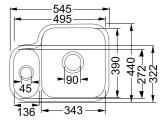


Dimensions 545x440mm Installation Utilise template Bowl 343x390x173mm/ 136x272x103mm

Recommended Product Plumbing Kit Siphon 2 £39 Suggested WDU Turbo Elite TE-75 - see page 307

VBK 160 LHSB 126.0381.814 £751





75 All prices are inclusive of VAT





79	Mythos Plus
81	Box Center
83	Studio
83	Mythos
85	Maris
87	Epos
88	Neptune
89	Maris MYX
90	Galassia
91	Argos
93	Spark
94	Utility
94	Rotondo
96	Antea



Mythos Plus

Accessories included with **Mythos Plus MYX**





Stainless Steel Strainer Bowl

Black Glass Chopping Board 112.0659.398







Matt Brushed













Matt Brushed













MYX 210 SS 127.0640.218

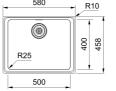
01 02 03 04 05 06 07 08 09

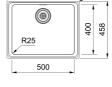
Dimensions 580x520mm Installation 566x506mm cr=10 (inset) 580.8x520.8mm cr=10.4 (flushmount) Bowl 500x400x200mm

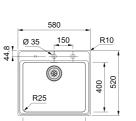
Recommended Product Plumbing Kit Siphon 1£27 Suggested WDU Turbo Elite TE-75 - see page 308

MYX TPL 210 SS 127.0640.216















Matt Brushed



MYTHOS



Matt Brushed









Dimensions 860x458mm

Bowl 500x400x200mm

Recommended Product

Turbo Elite TE-75 - see page 308

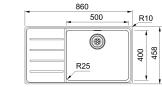
Plumbing Kit

Siphon 1£27 Suggested WDU

MYX 211 SS LHD 127.0640.512

RHD 127.0640.513

Installation 846x444mm cr=10 (inset) 860.8x458.8mm cr=10.4 (flushmount)



LHD

R25

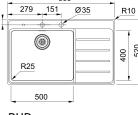
RHSB

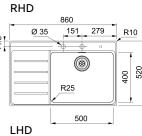
Dimensions 860x520mm Installation 846x506mm cr=10 (inset) 860.8x520.8mm cr=10.4 (flushmount) Bowl 500x400x200mm

Recommended Product Plumbing Kit Siphon 1£27 **Suggested WDU** Turbo Elite TE-75 - see page 308

MYX TPL 211 SS LHD 127.0640.219 RHD 127.0640.511 £770













Matt Brushed

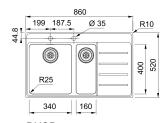


Dimensions 860x520mm Installation 846x506mm cr=10 (inset) 860.8x520.8mm cr=10.4 (flushmount) Bowl Main Bowl: 340x400x200mm Second Bowl: 160x400x150mm

Recommended Product Plumbing Kit Siphon 2 £39 Suggested WDU Turbo Elite TE-75 - see page 308

MYX 251 TPL SS LHD 127.0640.514 RHD 127.0640.515 £850





RHSB

Suggested Accessories



Mobile Drainer Mythos Chopping Rollamat 112.0591.081 Board £96 112.0591.082



Board

112.0342.598

Silicon Chopping

Gastronorm

Adaptor

112.0357.743





LHSB



Gastronorm Tray Gastronorm Strainer Bowl 112.0384.903 112.0384.902



Box Center



Also available in undermount models - see page 45

Accessories included with Box Center BWX 220 100-27 and BWX 120-41-27







Food Preparation Frame Cover





Chopping Wire Rack



Knife Holder



Knife set







Matt Brushed







Separate compartment: Can be fitted as a standalone









Matt Brushed

Note: Accessories fit laterally across the main bowl

















Dimensions 300x510mm Installation 280x490mm cr=10 (inset) 302x512mm cr=11 (flushmount) Bowl 270x480x200mm

Recommended Product Plumbing Kit Siphon 1£27 Suggested WDU Turbo Elite TE-75 - see page 308

BWX 220 110-27

127.0611.738 **£847**



Dimensions 860x510mm Installation 840x490mm cr=12 Bowl 540x410x200mm/ 270x480x200mm

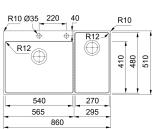
Recommended Product Plumbing Kit

Siphon 2£39 Suggested WDU

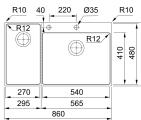
Turbo Elite TE-75 - see page 308

BWX 220 54-27 LHSB 127.0570.616 RHSB 127.0570.617

01 02 03 04 05 06 07



RHSB



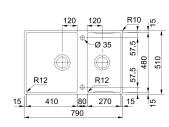
LHSB

Dimensions 790x510mm Installation 770x490mm cr=10 (inset) 792x512mm cr=11 (flushmount) Bowl 410x480x200mm/ 270x480x200mm

Recommended Product Plumbing Kit Siphon 2 £39 Suggested WDU Turbo Elite TE-75 - see page 308

BWX 220 41-27 127.0611.736 Reversible









Matt Brushed





Studio

MYTHOS

50 YEARS

MYTHOS

50 YEARS

Matt Brushed

Matt Brushed

Mythos

R31









Requires 900x900mm corner base cabinet









All-In Please see page 311 to select a combination of accessories.



Recommended Product Plumbing Kit Siphon 2 £39 Suggested WDU Turbo Elite TE-75 - see page 308

Dimensions 830x830mm

Bowl 340x400x200mm/

300x340x200mm

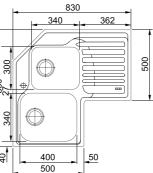
Installation Utilise template

STX 621-E LHD 101.0001.045 RHD 101.0001.044 £571

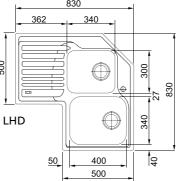




Stainless Steel Strainer Bowl 112.0057.850 £136







Also available as

Suggested Accessories



Rollamat 112.0591.081 £96



Strainer Bowl 112.0659.398



Mobile Drainer 112.0602.288 £128







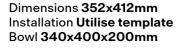
Matt Brushed







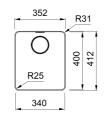


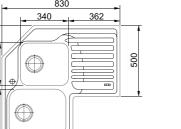


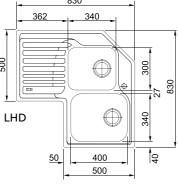
Recommended Product Plumbing Kit Siphon 1£27 Suggested WDU Turbo Elite TE-50 - see page 308

MYX 210 34 127.0607.087 £466









Mythos

undermount - see page 51



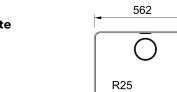


Dimensions 462x412mm Installation Utilise template Bowl 450x400x200mm









550

R25

450

Installation Utilise template Bowl 550x400x200mm **Recommended Product**

Dimensions 562x412mm

Plumbing Kit Siphon 1£27 Suggested WDU Turbo Elite TE-50 - see page 308

MYX 210-55 127.0607.101 £655







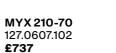




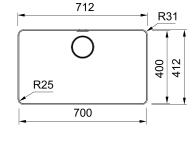




Dimensions 712x412mm







Matt Brushed













Matt Brushed









MARIS







Matt Brushed











Matt Brushed









MARIS



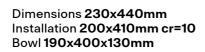




Matt Brushed



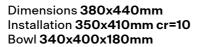




Recommended Product Plumbing Kit Siphon 1£27 Suggested WDU Turbo Elite TE-50 - see page 308

MRX 210-19 127.0553.950

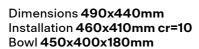




Recommended Product Plumbing Kit Siphon 1£27 Suggested WDU Turbo Elite TE-50 - see page 308

MRX 210-34 127.0531.915 £342





Recommended Product Plumbing Kit Siphon 1£27 Suggested WDU Turbo Elite TE-50 - see page 308

MRX 210-45 127.0553.961 £350



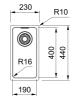
Dimensions 590x440mm Installation 560x410mm cr=10 Bowl 550x400x180mm

Recommended Product Plumbing Kit Siphon 1£27 Suggested WDU Turbo Elite TE-50 - see page 308

MRX 210-55 127.0553.962



Also available in undermount models - see page 55









50 YEARS

MARIS

50 YEARS

MARIS

Matt Brushed

Matt Brushed



Matt Brushed

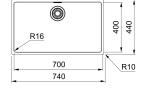


Dimensions 740x440mm Installation 710x410mm cr=10 Bowl 700x400x180mm

Recommended Product **Plumbing Kit** Siphon 1£27 Suggested WDU Turbo Elite TE-50 - see page 308



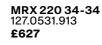




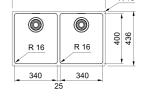
Maris

Dimensions 745x440mm Installation 715x410mm cr=10 Bowl 340x400x180mm/ 340x400x180mm

Recommended Product Plumbing Kit Siphon 2£39 Suggested WDU Turbo Elite TE-50 - see page 308







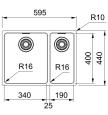


Dimensions 595x440mm Installation 565x410mm cr=10 Bowl 340x400x180mm/ 190x400x130mm

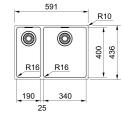
Recommended Product Plumbing Kit Siphon 2 £39 Suggested WDU Turbo Elite TE-50 - see page 308

MRX 260 34-19 LHSB 127.0553.963 RHSB 127.0570.247 £627





RHSB



LHSB

Suggested Accessories



Please see page 311 to select a combination of accessories



Rollamat 42 112.0030.882 £96



Mobile Drainer (342x430mm) 112.0188.651 £132

Epos

Neptune









Silk







Recommended Product **Plumbing Kit** Siphon 1£27 Suggested WDU Turbo Elite TE-50 - see page 308

Dimensions 1000x510mm

Bowl 360x390x175mm/

Recommended Product

160x390x120mm

Plumbing Kit Siphon 2£39

Suggested WDU

EOX 651 LHD 101.0381.860

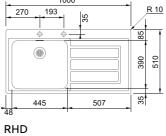
RHD 101.0381.861

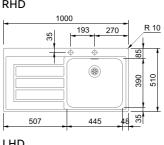
£528

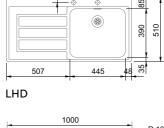
Installation 984x494mm cr=10

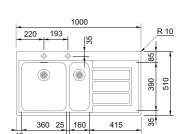
Turbo Elite TE-50 - see page 308

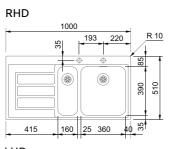
EOX 611 LHD 101.0381.857 RHD 101.0381.858 £453















MARIS






























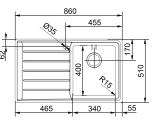




Dimensions 864x514mm Installation 855x506mm cr=20 Bowl 360x420x190mm

Recommended Product **Plumbing Kit** Siphon 1£27 Suggested WDU Turbo Elite TE-50 - see page 308

NEX 211 LHD 127.0059.655 RHD 127.0059.654 £426













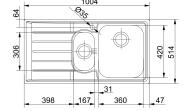


Dimensions 1004x514mm Installation 995x506mm cr=20 Bowl 360x420x190mm/ 167x306x152mm

Recommended Product **Plumbing Kit** Siphon 2 £39 Suggested WDU Turbo Elite TE-50 - see page 308

NEX 251 LHD 127.0059.717 RHD 127.0059.658 £504

01 02 03



Suggested Accessories



Please see page 311 to select a combination of accessories.



Rollamat 44 112.0180.355 £96



Stainless Steel Strainer Bowl 112.0040.691 £74

Maris

Galassia









Silk





















Siphon 1£27 **Suggested WDU** Turbo Elite TE-50 - see page 308 MRX 211

Dimensions 1000x510mm

Bowl 435x435x180mm

Recommended Product

Plumbing Kit

LHD 127.0305.144 RHD 127.0305.145

Installation 987x497mm cr=10

£398

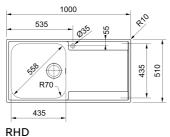


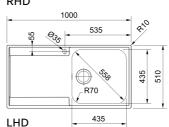
Dimensions 1000x510mm Installation 987x497mm cr=10 Bowl 350x435x175mm/ 160x300x120mm

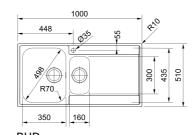
Recommended Product **Plumbing Kit** Siphon 2£39 Suggested WDU Turbo Elite TE-50 - see page 308

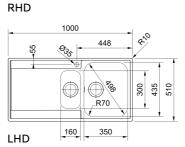
MRX 251 LHD 127.0305.146 RHD 127.0305.147 £459

















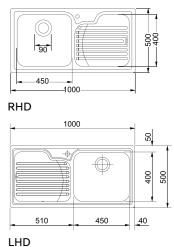


Dimensions 1000x500mm Installation 980x480mm cr=20 Bowl 450x400x190mm

Recommended Product **Plumbing Kit** Siphon 1£27 Suggested WDU Turbo Elite TE-50 - see page 308

GAX 611 LHD 101.0305.130 RHD 101.0305.141 £294



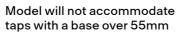
















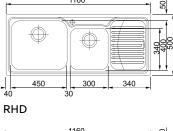
Silk

Dimensions 1160x500mm Installation 1140x480mm cr=20 Bowl 450x400x190mm/ 300x340x170mm

Recommended Product Plumbing Kit Siphon 2£39 Suggested WDU Turbo Elite TE-50 - see page 308

GAX 621 LHD 101.0381.849 RHD 101.0381.851 £419





300 LHD

Suggested Accessories



All-In Please see page 311 to select a combination of accessories.



112.0075.642

£96



Stainless Steel Strainer Bowl 112.0041.519 £72

Suggested Accessories



All-In Please see page 311 to select a combination of accessories

Suggested Accessories



All-In Please see page 311 to select a combination of accessories.



Stainless Steel Strainer Bowl 112.0041.519













































91







£72

Dimensions 780x510mm Installation 766x496 cr=10 Bowl 350x435x175mm

Recommended Product Plumbing Kit Siphon 1£27 Suggested WDU Turbo Elite TE-50 - see page 308

AGX 611-78 Reversible 101.0607.697

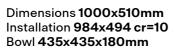


Dimensions 860x510mm Installation 846x496 cr=10 Bowl **350x435x175mm**

Recommended Product Plumbing Kit Siphon 1£27 Suggested WDU Turbo Elite TE-50 - see page 308







Recommended Product Plumbing Kit Siphon 1£27 Suggested WDU Turbo Elite TE-50 - see page 308













50 YEARS

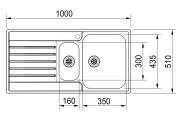




Recommended Product **Plumbing Kit** Siphon 2 £39 Suggested WDU Turbo Elite TE-50 - see page 308







Argos













Spark

Utility











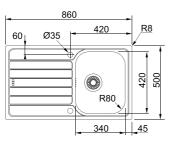


SKX 611-86 Reversible 101.0489.946 £179

Plumbing Kit

Suggested WDU

Siphon 1£27

















Dimensions 860x500mm

Bowl 340x420x160mm

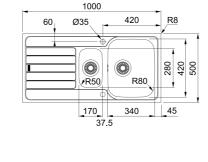
Recommended Product

Installation 840x480 cr=10

Turbo Elite TE-75 - see page 308















50 YEARS GUARANTEE

Brushed

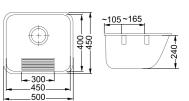
Features angled front rubbing board. Not suitable for solid surface installation



Dimensions 500x450mm Installation 460x410 cr=50 Bowl 450x400x240mm

Recommended Product Plumbing Kit Siphon 1£27 Suggested WDU
Turbo Elite TE-75 - see page 308

UTX 610 113.0159.658 £366



Rotondo













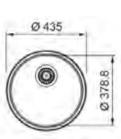




Dimensions Ø435 Installation Ø415 Bowl Ø378.8x170mm

Recommended Product Plumbing Kit Siphon 1£27 Suggested WDU Turbo Elite TE-75 - see page 308

RBX 610 101.0693.443 £352

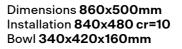




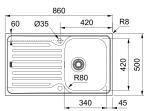








Recommended Product Plumbing Kit Siphon 1£27 Suggested WDU
Turbo Elite TE-75 - see page 308





Polished with Satin bowl





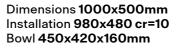




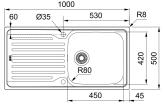




Polished with Satin bowl



Recommended Product Plumbing Kit Siphon 1£27 Suggested WDU
Turbo Elite TE-75 - see page 308









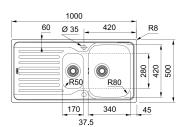






Dimensions 1000x500mm Installation 980x480 cr=10 Bowl 340x420x155mm/ 170x280x80 mm

Recommended Product Plumbing Kit Siphon 2£39 Suggested WDU
Turbo Elite TE-75 - see page 308



Polished with Satin bowl





AZN 651 Reversible 101.0489.526 £186






Fragran ite Inset Sinks

99 101 103 Urban **Basis**

Antea



Urban



Suggested Accessories



All-In Please see page 311 to select a combination of accessories.



115.0653.371 Active L Spout Dual Spray Pull Out Tap in Matt Black



Urban Matt Black sinks are automatically supplied with Colourline waste kits. All other sinks are supplied with chrome waste as standard.



PLEASE REFER TO FRANKE WEBSITE FOR CUT-OUT INFORMATION FOR THE URBAN RANGE.





Dimensions 860x500mm Bowl 390x425x220mm

Recommended Product Plumbing Kit Siphon 1£27 Suggested WDU Turbo Elite TE-50 - see page 308

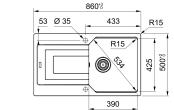


Polar White



114.0689.382 £471







UBG 611-86 Reversible









Dimensions 1000x500mm Bowl 490x425x220mm

Recommended Product **Plumbing Kit** Siphon 1£27 Suggested WDU Turbo Elite TE-50 - see page 308





£494

114.0689.388



Matt Black 114.0689.384 £519

Includes Matt Black waste kit

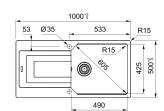


50 YEARS

UBG 611-100 Reversible











Dimensions 1000x500mm Bowl 390x425x220mm/ 166x322x139mm

Recommended Product Plumbing Kit Siphon 2£39 Suggested WDU Turbo Elite TE-50 - see page 308

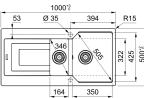






114.0689.390 £559 Includes Matt Black waste kit













Basis







All-In Please see page 311 to select a combination of accessories.



115.0051.172 Zurich Chrome Tap

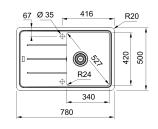




Dimensions 780x500mm Installation 760x480mm cr=10 Bowl 340x420x200mm

Recommended Product Plumbing Kit Siphon 1£27 Suggested WDU Turbo Elite TE-50 - see page 308





Stone Grey

£449

Onyx

114.0484.967



50 YEARS GUARANTEE



Dimensions 970x500mm Installation 950x480mm cr=10 Bowl 450x420x200mm

Recommended Product **Plumbing Kit** Siphon 1£27 Suggested WDU Turbo Elite TE-50 - see page 308







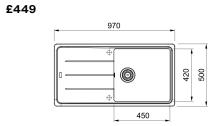


BFG 611-97 Reversible

BFG 611-78 Reversible









MARIS



Dimensions 970x500mm Installation 950x480mm cr=10 Bowl 340x420x200mm/ 150x290x100mm

Recommended Product **Plumbing Kit** Siphon 2£39 Suggested WDU Turbo Elite TE-50 - see page 308



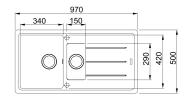




BFG 651 Reversible







Antea



Suggested Accessories



All-In Please see page 311 to select a combination of accessories



115.0638.827 Atlas Neo Sensor Pull Out Nozzle in Stainless Steel

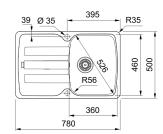






Dimensions 780x500mm Installation 764x484mm cr=20 Bowl 360x460x210mm

Recommended Product Plumbing Kit Siphon 1£27 Suggested WDU Turbo Elite TE-50 - see page 308



Polar White 114.0532.312

Stone Grey 114.0633.738

Onyx 114.0532.311

£381

£381

£381



AZG 611-78 Reversible











Dimensions 970x500mm Installation 950x480mm cr=20 Bowl 460x360x210mm/ 155x310x115mm

Recommended Product **Plumbing Kit** Siphon 2 £39 Suggested WDU Turbo Elite TE-50 - see page 308

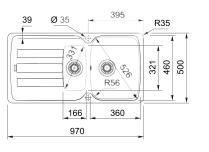












Polar White 114.0532.317

Stone Grey

114.0633.742

Onyx 114.0532.318 £507

£507

£507







Dimensions 1160x500mm Installation 1140x480mm cr=20 Bowl 360x460x210mm/ 360x460x210mm

Recommended Product Plumbing Kit Siphon 2 £39 Suggested WDU Turbo Elite TE-50 - see page 308

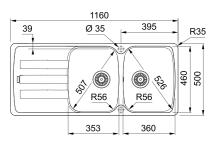


Reversible











AZG 621









Tectonite Inset Sinks

107 Orion

Orion









OID 611-94 Reversible





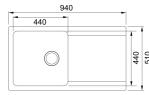






Dimensions 940x510mm Installation 924x494mm cr=7.5 Bowl 440x440x190mm

Recommended Product Plumbing Kit Siphon 1£27 Suggested WDU Turbo Elite TE-50- see page 308
























Suggested Accessories



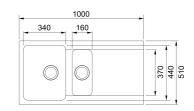
Chopping Board 112.0595.334



Krios L-Spout Gunmetal

Dimensions 1000x510mm Installation 984x494mm cr=7.5 Bowl 340x440x190mm/ 160x370x140mm

Recommended Product Plumbing Kit Siphon 2 £39 Suggested WDU Turbo Elite TE-50- see page 308







113 Arcana 115 **Belfast**

Ceramic sink measurements may vary +/-1% due to the firing process. We recommend that the sink should be used as a template in all cases.

Extended flange required if installing a waste disposal unit*- see page 308

Elba

Galassia











500mm cabinet wall may require modification to accommodate overflow

Dimensions 920x510mm Installation 880x460mm cr=20 Bowl 395x380x185mm Ext. bowl depth: 210mm

Gloss White 124.0307.010 £648

Gloss White

124.0307.011

£722

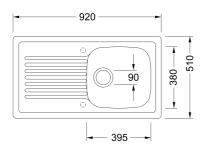
Recommended Product

Plumbing Kit

Siphon 1 £27

Suggested WDU

Turbo Elite TE-50 - see page 308







GAK 611 Reversible



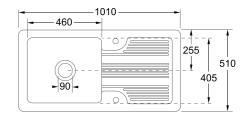


More suited to left hand format. In right hand mode the overflow will be situated at the front of the bowl Dimensions 1010x510mm Installation 970x480mm cr=20 Bowl 460x405x200mm External bowl depth TBC Gloss White 124.0305.163 £592

Gloss White

124.0533.654 **£624**

Recommended Product
Plumbing Kit
Siphon 1 £27
Suggested WDU
Turbo Elite TE-50 - see page 308



MARIS





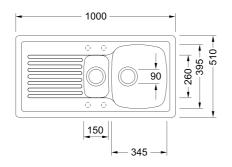
ELK 651 Reversible





More suited to right hand format. In left hand mode the overflow will be situated at the front of the half bowl Dimensions 990x500mm Installation 970x470mm cr=20 Bowl 345x395x185mm/ 150x260x100mm Ext. bowl depth: 210mm









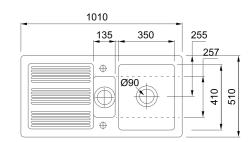






Dimensions 1010x510mm Installation 975x495mm cr=10 Bowl 350x410x240mm/ 135x257x120mm Ext. bowl depth: 210mm

Recommended Product
Plumbing Kit
Siphon 2 £39
Suggested WDU
Turbo Elite TE-50 - see page 308



^{*}NB: Batch feed WDU's are not compatible with ceramic sinks.

^{*}NB: Batch feed WDU's are not compatible with ceramic sinks.

Arcana



by
Villeroy & Boch



Ceramic sink measurements may vary +/-1% due to the firing process. We recommend that the sink should be used as a template in all cases. Extended flange required if installing a waste disposal unit*- see page 304



Dimensions 1000x500mm Installation 970x480mm cr=10 Bowl 440x405x220mm Ext. bowl depth: 220mm Gloss White 124.0532.228 £562

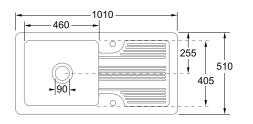
AHK 611 Reversible






Plumbing Kit Siphon 1 £27 Suggested WDU Turbo Elite TE-50 - see page 308

Recommended Product









Dimensions 1000x510mm Installation 970x480mm cr=10 Bowl 310x410x200mm Ext. bowl depth: 220 160x310x115mm Ext. bowl depth: 137 Gloss White 124.0532.229 £619

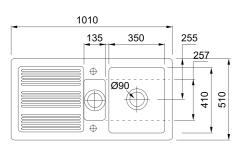
AHK 651 Reversible





Recommended Product **Plumbing Kit**

Siphon 2 £39
Suggested WDU
Turbo Elite TE-50 - see page 308



^{*}NB: Batch feed WDU's are not compatible with ceramic sinks.

Belfast





Villeroy & Boch



50 YEARS



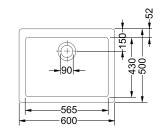




Dimensions 600x500mm Installation N/A Bowl **565x430x180mm** Ext. bowl depth: 200mm

Recommended Product Plumbing Kit Siphon 1£27 Suggested WDU Turbo Elite TE-50 - see page 308

VBK710 130.0381.800 £611



Gloss White

Gloss White

MYTHOS







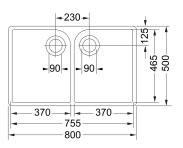




Dimensions 800x500mm Installation N/A Bowl 370x465x200mm/ 370x465x200mm Ext. bowl depth: 220mm

Recommended Product Plumbing Kit Siphon 2 £39 Suggested WDU Turbo Elite TE-50 - see page 308

VBK 720 130.0381.811 £855



Gloss White



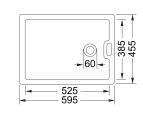


Note: Franke by Villeroy & Boch Not compatible with WDU

Dimensions 595x455mm Installation Utilise template Bowl **525x380x215mm** Ext. bowl depth: 250mm

Recommended Product Plumbing Kit Siphon 1£27 Suggested WDU Turbo Elite TE-50 - see page 308

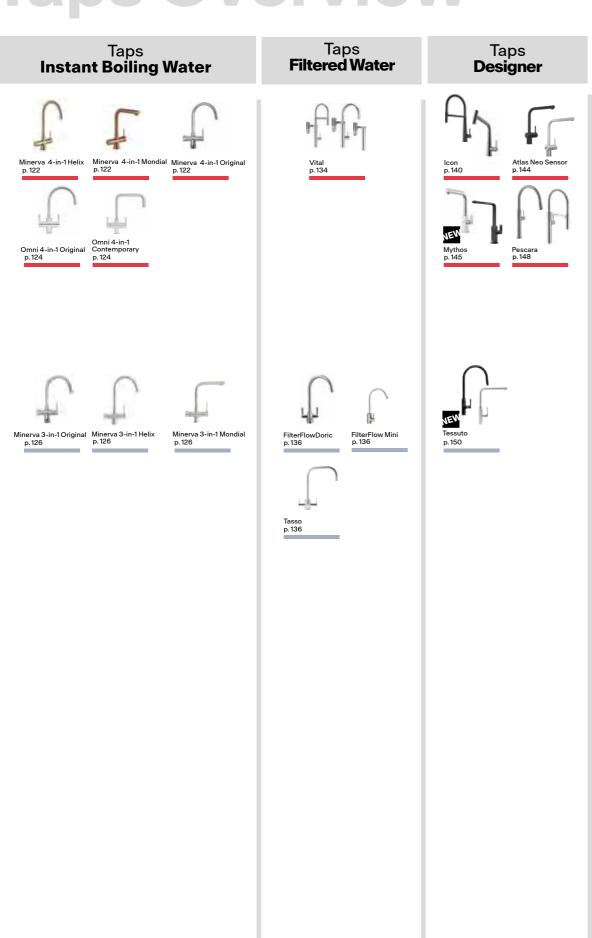
BAK 710 130.0305.150 £457

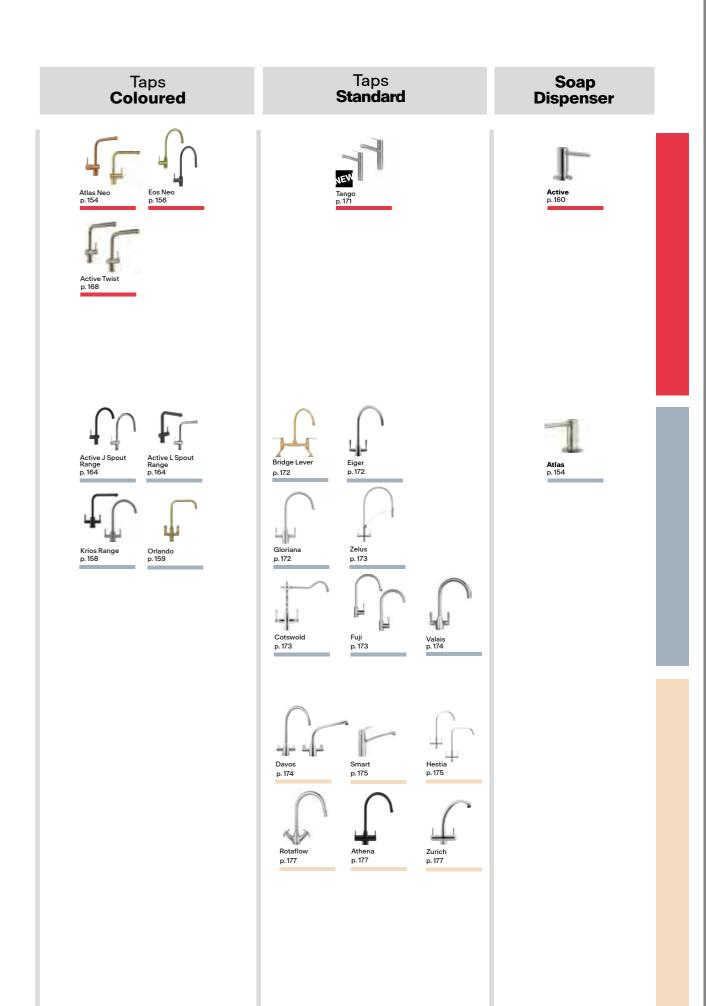


^{*}NB: Batch feed WDU's are not compatible with ceramic sinks.

MYTHOS

Taps Overview







Instant Boiling Water Taps

Cook vegetables, create pasta dishes, sterilise babies bottles and make tea or coffee quicker than ever before with 100°C boiling water available

Please check your domestic water pressure in relation to the tap operating pressure before purchase.

Each filter lasts around 6 - 9 months and replacing the filter is as easy as changing a lightbulb.

		Functions	Filtered Cold	100°C Boiling	Mains Cold	Mains Hot
OMNI ORIGINAL & CONTEMPORARY		4	✓	✓	√	✓
MINERVA ORIGINAL, MONDIAL & HELIX ELECTRONIC 4-IN-1	Γ	4	✓	>	>	✓
MINERVA HELIX & MONDIAL 3-IN-1	ff	3	X	√	√	✓
MINERVA ORIGINAL 3-IN-1		3	X	>	√	✓

122 Minerva 4-in-1 124 Omni 4-in-1 Minerva 3-in-1 126

Minerva 4-in-1 Electronic Range



The Minerva 4-in-1 Electronic features the M-Box

For a faster, flawless installation our popular Minerva 4-in-1 taps now feature the Franke M-Box. Incorporating a Franke Pro M filter, inlet combination, mixing valve set, gasket set and control box in a single unit, the M-Box tidies pipework and allows for horizontal or vertical installation in as little as 20 minutes.



Depth: 211mm

MYTHOS











Minerva 4-in-1 Helix Electronic

Tap Height 408mm Spout Reach 191mm Base Diameter 54mm Tap cut-out Diameter 35mm Min-Max Operating Pressure 2-4



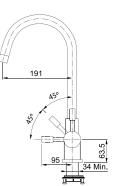
Stainless Steel 119.0625.396 £1820 Champagne Gold 119.0625.397



£1878 Copper 119.0625.398



Industrial Black 119.0625.400 £1878



MYTHOS











Minerva 4-in-1 Mondial Electronic

Tap Height 312mm Spout Reach 200mm Base Diameter 54mm Tap cut-out Diameter 35mm Min-Max Operating Pressure 2-4



Stainless Steel 119.0532.227 £1820 Champagne Gold

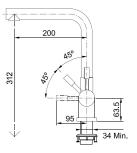


119.0625.371 £1878 Copper 119.0625.348 £1878



119.0668.074 £1878 **Industrial Black**

Anthracite



MYTHOS









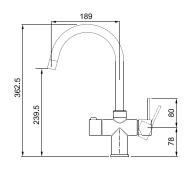


Minerva 4-in-1 Original Mechanical


Tap Height 376mm Spout Reach 189mm Base Diameter 50mm Tap cut-out Diameter 35mm Min-Max Operating Pressure 2-4



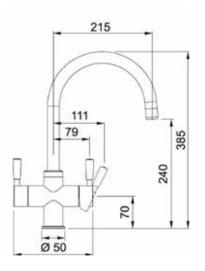
Chrome 119.0518.838



Omni 4-in-1 Range









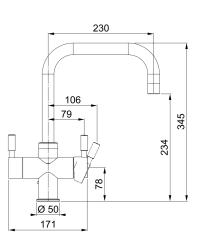












The Omni 4-in-1 Range

Omni is a complete system, including tap, under sink)boiler and filter. The filter provides high quality drinking water and also protects the boiler from limescale build-up. Each filter lasts around 6 - 9 months and replacing the filter is as easy as changing a lightbulb. Virtually no tools and minimal plumbing skills are required for installation.


Dimensions of tank
Width: 182mm
Height: 355mm
Depth: 233mm

All prices are inclusive of VAT

Omni is safer than a traditional kettle in so many ways; there are no cords which can be pulled to avoid any nasty accidents as on a kettle. The childproof push-to-activate lever helps to keep boiling water away from little hands. The lever is also spring loaded to switch off instantly if any splashes occur. A child safety clip is provided for total protection from curious little hands or visitors to your home. All this and the patented chassis engineering means the tap is never too hot to the touch. It stays cool even when producing boiling water.



Minerva 3-in-1 Range



The Minerva 3-in-1 Range

The Minerva 3-in-1 tap provides hot, cold and 100°C boiling water. The humble kitchen tap is transformed into a space-saving, time-saving helper with this boiling water tap and there are 3 stylish designs to choose from. Safety is assured with a two-step safety handle, while the fully insulated spout and handle ensure that they both stay cool to the touch. The Minerva system features a space-saving water tank that fits discreetly into your kitchen so that boiling water is always ready when you need it.



Width: 550mm Height: 142mm Depth: 211mm MARIS





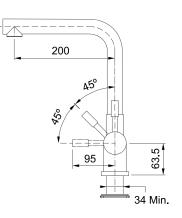


Minerva 3-in-1 Mondial Mechanical

Tap Height 330mm
Spout Reach 200mm
Base Diameter 54mm
Tap cut-out Diameter 35mm
Min-Max Operating Pressure 2-4



Solid Stainless Steel 119.0518.864 £1291











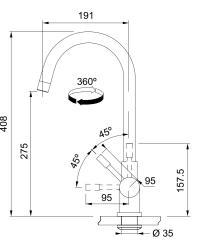


Minerva 3-in-1 Helix Mechanical

Tap Height 407mm
Spout Reach 191mm
Base Diameter 54mm
Tap cut-out Diameter 35mm
Min-Max Operating Pressure 2-4



Solid Stainless Steel 119.0518.863 **£1291**











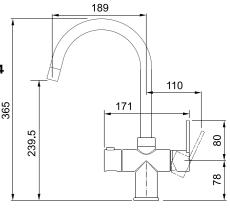


Minerva 3-in-1 Original

Tap Height 362.5mm
Spout Reach 189mm
Base Diameter 50mm
Tap cut-out Diameter 35mm
Min-Max Operating Pressure 2-4



Chrome 119.0518.861 £1174





Filtered Water

129 Vital Capsule
136 Filter Mini
136 Doric
136 Tasso



Vital Capsule System

Small filter, bigger benefit.





Just what makes the Vital system such a big deal? It's the small but mighty capsule filter.

This unique design is not only the smallest in the world, but also the first to combine activated carbon with a high-tech membrane capable of filtering and purifying water. Adapting to your usage needs and lifestyle, it's available in two variants - **High Flow** and **High Performance**.

- Enjoy pure, great tasting water directly from the tap
- Compact over sink design doesn't take up valuable cupboard space
- Removes contaminants while retaining vital minerals
- LED light indicates when the filter needs to be replaced
- Filter is quick and simple to replace

Save money and reduce plastic waste

Helping to lessen your environmental impact, the Vital system can help to reduce plastic bottle waste by 99%¹ and save families up to €400 per year².

Filter value parameters

Scope: 3.5L/min at 3 bar

Temperature range: 1 - 38°C (34 - 100°F) **Pressure range:** 1.0 - 6.8 bar (14.5 - 100 psi)

Capacity: Up to 500L (132 gal), depending on water quality and pressure

1 Calculation basis: weight of the Vital filter capsule = 33.5g, average weight of a 1 litre PET bottle = 35.0g, 1 Vital filter capsule replaces 500 PET bottles, then 33.5g divided by 500×35 , 0 = 0.2% 2Base of calculation: an average family of 4 consumes about 3,000 liters of water per year at the average price of EUR 0.20 per liter of mineral water; This results in a cost of EUR 0.20 per year compared to EUR 0.20 for six Vital filter capsules (recommended usage period 0.20 per liter of mineral water).

Vital Capsule System

High Performance filter designed to

deliver pure, great tasting water



Our Vital system's filter is not only the smallest in the world, but it's also the first to effectively combine activated carbon with Franke's patented membrane.

■ Pre-filter

The first line of defence, the pre-filter captures larger particles, eliminating coarse contamination such as rust.

Membrane*

The high-tech membrane is so ultra-fine that it retains microplastic: and removes harmful germs.

Activated carbon fibre


A naturally effective filter that's been proven over decades, activated carbon can remove impurities such as chlorine, pesticides and hormones; it also removes unpleasant tastes and odours.

■ Water flow

Having passed through the different layers, you can be sure that the water flowing into your glass is completely free of contaminants

Two filters to suit all conditions

Tailored to suit the water quality wherever you live, the Vital Filter system is available with two different filter types – the High Performance filter or the High Flow version.





High Performance Filter

Delivering up to 500 litres of fresh

drinking water straight from the tap, the High Performance filter is particularly suited to situations where the water quality remains within the limits shown in the table below. If these are exceeded, you should choose the High Flow filter, which is designed to help increase the water flow.

Prefilter

With a mesh 20 times denser than that of normal domestic water filters, this is highly effective at trapping rust, debris and fine sediments, ensuring considerably cleaner water.

Activated carbon

Activated carbon reduces chlorine, unpleasant tastes and odours and many other contaminants. Made from coconut shells, this layer has even smaller pores than other types of activated carbon filters, for water that is safe and good to drink.

Standard flow rates

Depending on the available water pressure, the High Performance filter capsule offers the following initial flow rates.

.0 bar	2,0 L/min
,0 bar	3,0 L/min
3,0 bar	3,5 L/min



High Flow Filter

Our High Flow filter gives you both pure, safe, great tasting tap water combined with an unparalleled flow rate in areas where it may be necessary to increase this. Featuring an activated carbon body and equipped with a pre-filter casing, it is the ideal solution in situations where our High Performance Filter may become affected by above-average sediment levels.

Standard flow rates

Depending on the available water pressure, the High Flow filter capsule offers the following initial flow rates.

Water quality indicators

The High Flow Filter Capsule has been designed for use in the water quality conditions below.

0,5 bar	1,5 L/min
1,0 bar	2,5 L/min
1,5 bar	3,0 L/min
2,0 bar	3,5 L/min
3,0v bar	3,5 L/min

Torbidità1	<1NTU
TOC2	< 2 mg/L

¹Turbidity is considered as a valid parameter for measuring water quality. WHO (2017). Quality guidelines Drinking Water, 4th Edition

² Total Organic Carbon (TOC) is an indicator of the level of biological contamination of drinking water.

Vital Capsule System





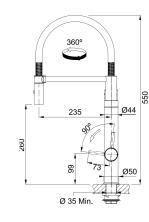








Chrome/Gunmetal 120.0621.230 £1027 Decor Steel PVD/ Matt Black 120.0621.313 £1164





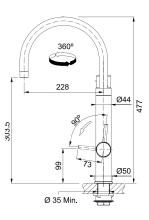
Vital 3-in-1 Filter Tap J-Spout Swivel

Tap Height 477mm
Spout Reach 228mm
Base Diameter 50mm
Tap cut-out Diameter 35mm
Suitable for low pressure No
Perlator Yes



Chrome/Gunmetal 120.0621.229 £685 Decor Steel PVD/

Decor Steel PVD/ Matt Black 120.0621.312 £820







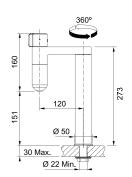


Vital Single Dispense


Tap Height 311mm
Spout Reach 120mm
Base Diameter 50mm
Tap cut-out Diameter 22 or 35mm
Suitable for low pressure No
Perlator Yes



Chrome/Gunmetal 120.0621.228 £479 Decor Steel PVD/ Matt Black 120.0621.311 £615



FilterFlow



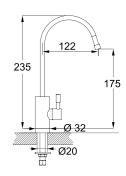




Filter Mini Tap Height 235mm Spout Reach 122mm Base Diameter 32mm Tap cut-out Diameter 20mm Suitable for low pressure No Perlator No 360° rotation No



Chrome 120.0615.441





MARIS





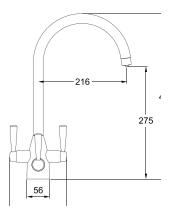




Doric Tap Height 404mm Spout Reach 216mm Base Diameter 56mm Tap cut-out Diameter 35mm Suitable for low pressure No Perlator No



Chrome 120.0615.357









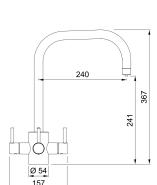




Tasso Tap Height 367mm Spout Reach 240mm Base Diameter **54mm** Tap cut-out Diameter 35mm Suitable for low pressure No Perlator Yes 360° rotation Yes



Chrome 120.0615.447 £521 **Matt Black** 120.0615.451





The stylish and superbly engineered FilterFlow range is the blueprint for multi-tasking kitchen taps. Having filtered water at your fingertips means no more cumbersome, expensive bottled water, and naturally, there is the peace of mind of knowing your family's drinking water is clean, refreshing and free of impurities. Franke FilterFlow taps remove a wide range of impurities, including chlorine, organic matter, chemical and pharmaceutical traces, metallics and sediment.

FilterFlow filter cartridges provide a unique and highly effective two-stage filtration process. The cartridges feature an outer ceramic shell and an inner carbon core. The fine ceramic has the ability to trap even the most microscopic of impurities, down to sub-micron level. The activated carbon core is manufactured from solid carbon rod, and eliminates contaminants such as chlorine and heavy metals, as well as unpleasant odours.



On average, a Franke FilterFlow tap will deliver around 2,500 litres of filtered water before its filter cartridge will need changing. And that couldn't be simpler. It's a 1-2-3 operation and as easy as changing a lightbulb.

All prices are inclusive of VAT



Designer Taps

lcor	139
Atlas Neo Senso	141
Mythos	145
Pescara	147
Tessuto	149



Icon













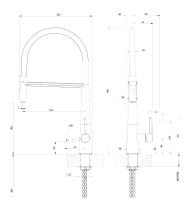




Icon Semi-Pro Tap Height 456mm
Spout Reach 225mm Base Diameter **48mm** Suitable for Low Pressure **Yes**Tap cut-out Diameter **35mm** Pull-Out Nozzle **No** Pull-Out Spray Yes Perlator **Yes**



Matt Black 115.0690.598 £958











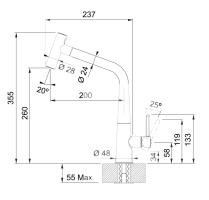
Icon Pull-Out Double Jet Shower
Tap Height 355mm
Spout Reach 237mm
Base Diameter 48mm
Suitable for law Park Suitable for Low Pressure **Yes**Tap cut-out Diameter **35mm**Pull-Out Nozzle **No** Pull-Out Spray Yes Perlator **Yes**



Chrome 115.0625.188 £604



Matt Black 115.0625.190 £627











Icon Swivel Spout
Tap Height 341mm
Spout Reach 287mm Base Diameter **50mm** Suitable for Low Pressure Yes

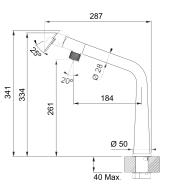
Tap cut-out Diameter 35mm Pull-Out Nozzle **No** Pull-Out Spray **Yes** Perlator **Yes**



Chrome 115.0625.185 £544



Matt Black 115.0625.187 £568



139 www.franke.com 140 All prices are inclusive of VAT

For more information scan here.



Atlas Neo Sensor

No hassle, no germs, no hands!





It can be easy to get your hands dirty while preparing food, but thanks to our Atlas Neo Sensor you won't need to put them on your tap anymore, allowing for better hygiene for you and your family and fewer stains on your equipment. Furthermore, this contemporary and high-tech tap saves water and energy too, automatically stopping the water flow after 30 seconds. And if you're wondering if our incredible Atlas Neo Sensor matches your kitchen's style, rest assured knowing it's available in the most classic chrome and in the ultra-modern industrial black.

Nothing more than a gesture

Position your hand close to the tap sensor, without the need of pushing any button or pulling any lever and enjoy 30 seconds of a perfect water flow.



Preserve the environment and your wallet

Put a pan under the tap, activate it and forget about it, the water flow will stop in half a minute, saving water and energy.



Just as you like

Set the ideal temperature for when you activate the tap and if you want hotter or colder water just adjust it with the lever.

Safe and sound

The kitchen is one of the most used environments of the entire home and you can never be too cautious when it comes to hygiene: never put unwashed or dirty hands on your tap again.

Uncompromised style

Why settle on your style? Match your kitchen's mood with the ultra-modern industrial black or the classic chrome.

Notice the difference, not the volume

Quick and easy to install, our Atlas Neo Sensor's compact, battery-powered control box takes up very little space under the sink

All prices are inclusive of VAT www.franke.com 142

Atlas Neo Sensor







All prices are inclusive of VAT









Atlas Neo Sensor Pull-Out Nozzle

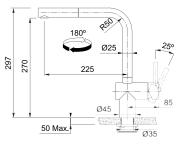
Tap Height 297mm Spout Reach 225mm Base Diameter **45mm** Suitable for Low Pressure Yes Tap cut-out Diameter 35mm Pull-Out Nozzle No Pull-Out Spray Yes Perlator **Yes**



Stainless Steel 115.0638.827



Industrial Black 115.0669.321 £790













Atlas Neo Sensor

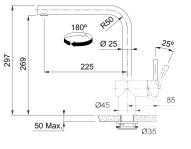
Tap Height 297mm Spout Reach 225mm Base Diameter 45mm Suitable for Low Pressure Yes Tap cut-out Diameter 35mm Pull-Out Nozzle No Pull-Out Spray No Perlator Yes



Stainless Steel 115.0638.826



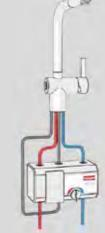
Industrial Black 115.0669.210 £717





Easy to install, space-saving design

- Hybrid function enabling manual lever for everyday use and sensor activity for hand washing.
- The touchless and manual controls operate independently from each other.
- The sensor screen is easy to keep clean and easy to use.
- The sensor controls the touch free water temperature.
- If unintentionally started and once activated, the water flow stops in less than a second!
- The temperature on the sensor is set upon installation in the control box under the sink.
- Quick and easy plug-in installation: the tap, the control box, and the battery.



Mythos Pull Out Nozzle













Mythos Pull Out Nozzle Tap Height 348mm Spout Reach 216mm Base Diameter 40mm Suitable for Low Pressure Yes Tap cut-out Diameter 35mm Pull-Out Nozzle **No** Pull-Out Spray Yes

Perlator **Yes**

Stainless Steel 115.0689.097 £694



Industrial Black 115.0689.098

Mythos













Mythos

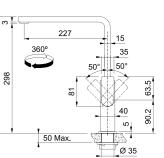
Tap Height 317mm Spout Reach 227mm Base Diameter 40mm Suitable for Low Pressure Yes Tap cut-out Diameter 35mm Pull-Out Nozzle No Pull-Out Spray No Perlator Yes



Stainless Steel 115.0689.095 £534



Industrial Black 115.0689.096 £694



Pescara





147













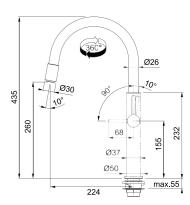


Pescara Swivel Up and Down

Tap Height **435mm** Spout Reach 224mm Base Diameter **50mm** Suitable for Low Pressure No Tap cut-out Diameter 35mm Unique adjustable spray Yes Perlator **Yes** Eco cartridge **Yes**



Chrome 115.0523.286











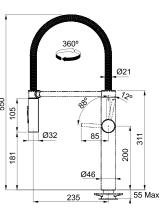
Pescara Semi-Pro XL
Tap Height 550mm
Spout Reach 235mm
Base Digmater 27 Base Diameter **35mm** Suitable for Low Pressure No Tap cut-out Diameter 35mm Pull-Out Spray **Yes** Perlator **Yes** Eco cartridge **Yes**



Chrome 115.0393.974 £600



Pull-Out Spray









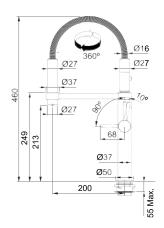


Pescara 360°

Tap Height 460mm Spout Reach 200mm Base Diameter 37mm without plinth 50mm with plinth Suitable for Low Pressure Yes Tap cut-out Diameter 35mm Pull-Out Nozzle **Yes - quick release** magnetic holder Perlator Yes Eco cartridge Yes



Chrome 115.0393.976



Pull down to acivate spray All prices are inclusive of VAT

Tessuto

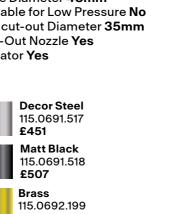


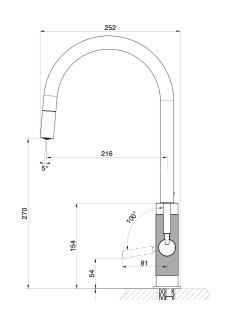












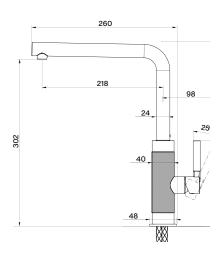




Tessuto L Spout
Tap Height 332mm
Spout Reach 218mm
Base Diameter 48mm
Suitable for Low Pressure No
Tap cut-out Diameter 35mm
Perlator Yes

£520





All prices are inclusive of VAT

www.franke.com 150




Coloured Taps

153 Atlas Neo
155 Eos Neo
157 Krios
159 Orlando
160 Active
165 Active Twist



A PVD finish takes on the texture of the base material so brushed metal will remain brushed, can be applied to brass or steel. A Galvanic finish is a type of electroplating, a coating of another metal is applied to the surface of the base metal to delay the corrosion process.

Atlas Neo

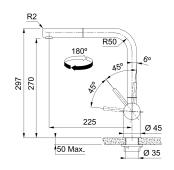




Show off your creative side with the Atlas Neo and Eos Neo taps plus the Atlas Neo soap dispenser as part of our Mythos Masterpiece range. Match your chosen tap with one of our popular BXM Bowls, all are manufactured from hardwearing, hygienic Stainless Steel. Our BXM Bowls reflect our reputation for exceptional quality and extraordinary expertise in pioneering and producing such products since 1911.



Atlas Neo Pull-Out Nozzle Tap Height 297mm Spout Reach 225mm Base Diameter **45mm** Tap cut-out Diameter 35mm Pull-Out Nozzle Yes Perlator Yes





Solid Stainless Steel 115.0638.841 **£403**



Anthracite 115.0638.845 £467



Industrial Black 115.0666.436

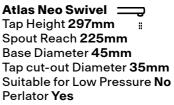


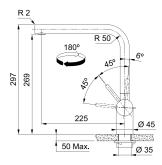
Copper 115.0638.842













Solid Stainless Steel 115.0547.856 **£376**



Gold 115.0689.087 £440





Industrial Black 115.0666.435



Copper 115.0638.830 £440



Fits neatly alongside sinks in the worktop and is a fast and easy hand pump for all liquid soaps. Compatible with Atlas Neo, Eos Neo and Minerva 4-in-1 taps











Solid Stainless Steel 112.0625.483 £162

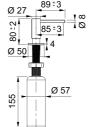


Gold 112.0681.200 £178

Copper 112.0625.486

112.0625.485

Industrial Black 112.0625.484



Why not mix and match with our Mythos Masterpiece sinks? See page 39



All prices are inclusive of VAT www.franke.com 154

Eos Neo











Eos Neo Pull-Down Spray Tap Height 433mm Spout Reach 231mm Base Diameter 45mm Tap cut-out Diameter 35mm Suitable for Low Pressure No Pull-Down Spray Yes Perlator Yes

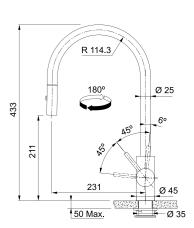








Industrial Black 115.0666.438 £467



MARIS







Tap Height 387mm Spout Reach 229mm Base Diameter 45mm Tap cut-out Diameter 35mm Suitable for Low Pressure No

Perlator **Yes**

Solid Stainless Steel 115.0638.846 £376

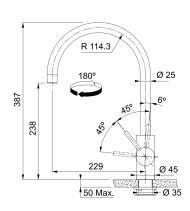
115.0689.092 **£440**

Gold

Copper 115.0638.849 £440

Anthracite 115.0638.847 £440

Industrial Black 115.0666.437 £440




Why not mix and match with our Mythos Masterpiece sinks? See page XX



All prices are inclusive of VAT

Krios











Chrome 115.0567.615 £372



Gunmetal 115.0567.621 £436



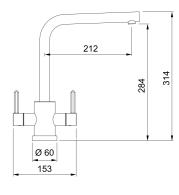
Smoked Chrome 115.0567.620 £436



Brass 115.0567.618 £436



Matt Black 115.0659.342 £436











Krios J-Spout Tap Height 391mm Spout Reach 216mm Base Diameter **60mm** Tap cut-out Diameter 35mm Suitable for Low Pressure Yes Perlator Yes



Chrome 115.0567.598 £346



Decor Steel 115.0567.599 £372



Gunmetal 115.0567.612



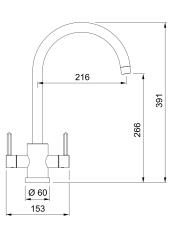
Smoked Chrome 115.0567.611 £411



Brass 115.0567.600 £411



Matt Black 115.0659.347 £411









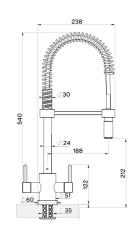









Chrome 115.0689.616 £552



157 All prices are inclusive of VAT www.franke.com 158

Orlando







159



Orlando

Tap Height 324mm Spout Reach 189mm Base Diameter 48mm Tap cut-out Diameter 35mm Suitable for Low Pressure No Perlator **Yes**



Chrome 115.0605.458



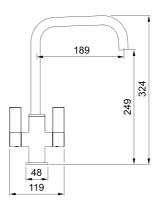
Gunmetal 115.0605.460 £437



Smoked Chrome 115.0605.461



Brass 115.0605.462 £437





Active Soap Dispensers



Stainless

119.0547.902

Steel



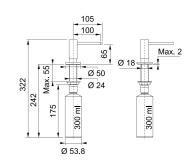


119.0547.904





119.0547.906




£136 All prices are inclusive of VAT www.franke.com 160

Active

Tap

Exceptional design, inside and out.
The tap range with a sustainable soul.



Stylishly sustainable

ECO Cartridge A uses up to 50% less water

The ultimate goal of our taps is to offer the best of both worlds: design and sustainability. Beautiful design options available in a range of contemporary finishes; crystal clear, anti-splash water stream thanks to a Laminar Aerator; spray jet function for precise cleaning and an Eco cartridge A able to limit the flow and temperature of the water for preserving the environment.








The efficiency of sustainability, made beautiful.

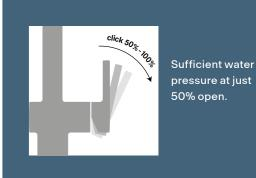
Active L Pull-Out Spray

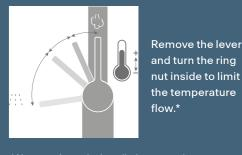
Active L Swivel Spout



Active J Pull-Down Spray Active J Swivel Spout



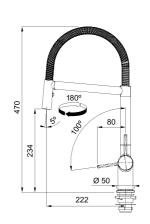




*Always refer to the installation manual

Active Tap







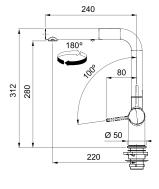
Active L Pull-Out Spray Tap Height 312mm Spout Reach 220mm Base Diameter 50mm Tap cut-out Diameter 35mm Suitable for Low Pressure No Pull-Out Spray Yes Perlator Yes



Chrome 115.0653.379 £368



Matt Black 115.0653.382 £471











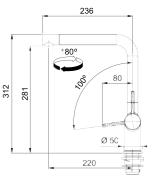
Active L Spout Swivel Tap Height 312mm Spout Reach 220mm Base Diameter **50mm** Tap cut-out Diameter 35mm Suitable for Low Pressure No Perlator Yes



Chrome 115.0653.298 £264



Matt Black 115.0653.371











Active J Pull-Down Spray Tap Height 388mm Spout Reach 227mm Base Diameter **50mm** Tap cut-out Diameter 35mm

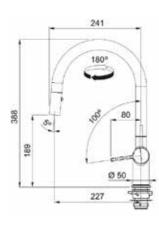
Suitable for Low Pressure No Pull-Down Spray Yes Perlator Yes



Chrome 115.0653.401



Matt Black 115.0653.404 **£471**













Active Semi-Pro Tap Height 470mm Spout Reach 222mm Base Diameter 50mm Tap cut-out Diameter 35mm Suitable for Low Pressure Yes Pull-Out Spray Yes Perlator **Yes**



Chrome 115.0653.407





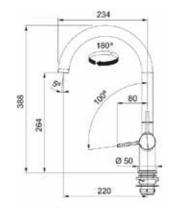
Active J Spout Swivel Tap Height 388mm Spout Reach 220mm Base Diameter 50mm Tap cut-out Diameter 35mm Suitable for Low Pressure No Perlator Yes



Chrome 115.0653.395 £264



Matt Black 115.0653.398

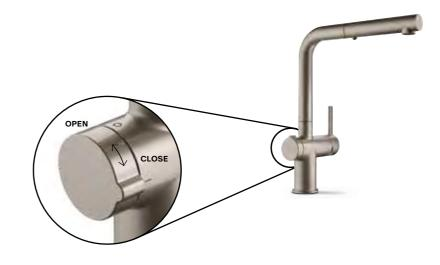


Active

Twist

Think you know taps? Think again.





With Active Twist, we have created a tap that works differently. It not only fills the sink but empties it as well. Alongside its stylish, minimalist looks, we have incorporated an innovative special feature that links the tap and sink with a twist dial. When turned, it operates the waste outlet, so the water drains away, easily, safely and hygienically.

Features and benefits

Innovative Integrated Twist Waste Control

The all-in-one design includes a special dial that when turned, operates the waste outlet, so the water drains away easily, safely and hygienically.

Eco Cartridge

Designed to limit both the flow and temperature, the ECO Cartridge helps to actively save both water and energy. Thanks to the stepped lever, it is possible to reduce water usage by as much as 50%.

Spray Jet Function

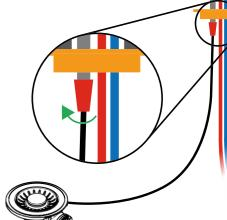
Delivering a more powerful stream, the spray jet function makes it easier to rinse fruit and vegetables and reach every part of the sink, making it easier to clean.

Laminar Aerator

The laminar aerator fitted in the spout ensures the Active Twist delivers a crystal clear, non splashing water stream, with very little noise.

Easy Clean Design

The Active Twist's fluid, curved design and rounded edges make it easier to clean.








All prices are inclusive of VAT www.franke.com 166

Active Twist



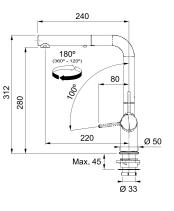




Active Twist Dual Spray Pull-Out Tap Height 312mm
Spout Reach 220mm Base Diameter **50mm** Tap cut-out Diameter 35mm Pull-Out Spray Yes Suitable for Low Pressure No Perlator Yes



Decor Steel







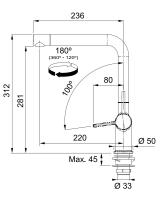




Active Twist L Spout Tap Height 312mm Spout Reach 220mm Base Diameter **50mm** Tap cut-out Diameter 35mm Suitable for Low Pressure **No** Pull-Out Spray No Perlator **Yes**



Decor Steel



Pack	Description	Compatible Models	Price
115.0674.146	Active Twist L Spout Tap and Stainless Steel Sink Waste Kit	Stainless Steel Except Spark SKX/ Antea AZN	£626
115.0674.151	Active Twist L Dual Spray Pull Out Tap and Stainless Steel Sink Waste Kit	Stainless Steel Except Spark SKX/ Antea AZN	£729
115.0674.153	Active Twist L Spout Tap and Granite Sink Waste Kit	Maris MRG / Urban UBG	£626
115.0674.154	Active Twist L Dual Spray Pull Out Tap and Granite Sink Waste Kit	Maris MRG / Urban UBG	£729
115.0674.155	Active Twist L Spout and KNG Granite Sink Waste Kit	Kubus KNG Except 62 (pop up hole in sink)	£626
115.0674.156	Active Twist L Dual Spray Pull Out Tap and KNG Granite Sink Waste Kit	Kubus KNG Except 62 (pop up hole in sink)	£729



Standard Taps

Tango	171
Bridge Lever	172
Eiger	172
Gloriana	172
Zelus	173
Cotswold	173
Fuji	173
Valais	174
Davos	174
Smart	175
Hestia	175
Rotaflow	177
Athena	177
Zurich	177



Tango Neo

























Tango Neo Pull Out Nozzle Tap Height 275

Spout Reach 220 Base Diameter 48.5 Tap cut-out Diameter 35 Suitable for Low Pressure No Pull-Out Spray No Aerator **Yes**



Solid Stainless Steel 115.0596.388



Tango Neo





Solid Stainless Steel 115.0596.387 £437



Tap Collection

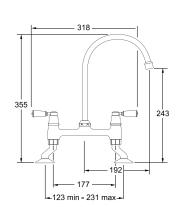
Bridge Lever Tap Height 355mm Spout Reach 192mm Base Diameter **50x2mm** Tap cut-out Diameter 25x2mm Suitable for Low Pressure Yes Pull-Out Spray No Aerator Yes



Chrome 115.0049.962 £330



Brass 115.0659.349 £375











Eiger

Tap Height 395mm Spout Reach 230mm Base Diameter 48mm Tap cut-out Diameter 35mm Suitable for Low Pressure No Pull-Out Spray No Perlator Yes



£323

Chrome 115.0049.989 £296

Decor Steel

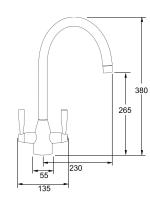
115.0049.990



115.0689.693 £385



Matt Black 115.0659.348











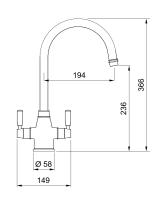


Gloriana

Tap Height 366mm Spout Reach 194mm Base Diameter 58mm Tap cut-out Diameter 35mm Suitable for Low Pressure Yes Pull-Out Spray No Perlator Yes



Chrome 115.0637.111



All prices are inclusive of VAT

www.franke.com 172

Tap Collection

Chrome/Black Hose

115.0567.596

Tap Collection









Zelus

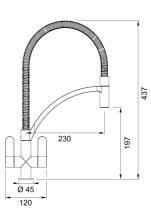
Tap Height Spring:437 Hose: 439 Spout Reach 230mm Base Diameter 45mm Tap cut-out Diameter 35mm Suitable for Low Pressure No Pull-Out Spray No Perlator No



Chrome/Spring 115.0567.593



Decor Steel/Spring 115.0567.594











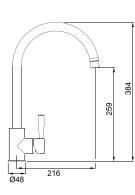
Tap Height 387mm Spout Reach 216mm Base Diameter 48mm Tap cut-out Diameter 35mm Suitable for Low Pressure No Pull-Out Spray No Perlator Yes



Chrome 115.0250.326 £364



Decor Steel 115.0250.327















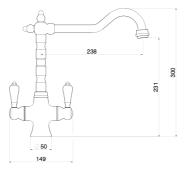
Tap Height 300mm Spout Reach 238mm Base Diameter 50mm Tap cut-out Diameter 35mm Suitable for Low Pressure Yes Pull-Out Spray No Perlator No



Chrome 115.0690.448 £418



115.0689.617 £543









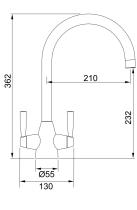


Valais

Tap Height 362mm Spout Reach 210mm Base Diameter 55mm Tap cut-out Diameter 35mm Suitable for Low Pressure No Pull-Out Spray No Perlator Yes



Stainless Steel 115.0364.026











Fuji Pull-Out Nozzle Tap Height 390mm

Spout Reach 220mm Base Diameter 48mm Tap cut-out Diameter 35mm Suitable for Low Pressure No Pull-Out Spray No Perlator No

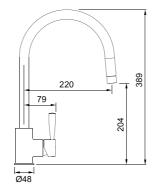


Chrome 115.0280.225 £388



Decor Steel 115.0280.227











Tap Height 398mm Spout Reach 216mm Base Diameter 55mm Tap cut-out Diameter 35mm Suitable for Low Pressure Yes Pull-Out Spray No Perlator Yes

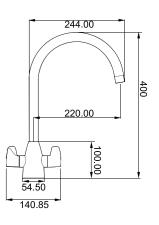


Davos J

Chrome 115.0050.044 £225



Decor Steel 115.0049.940



173 All prices are inclusive of VAT www.franke.com 174

Tap Collection

Davos

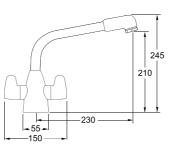
Tap Height 257mm Spout Reach 224mm Base Diameter 55mm Tap cut-out Diameter 35mm Suitable for Low Pressure Yes Pull-Out Spray No Perlator Yes



Chrome 115.0046.694 £225



Decor Steel 115.0046.695 £271









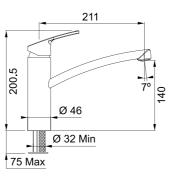


Smart

Tap Height 257mm Spout Reach 224mm Base Diameter 46mm Tap cut-out Diameter 35mm Suitable for Low Pressure No Pull-Out Spray No Perlator Yes



Chrome 115.0391.460









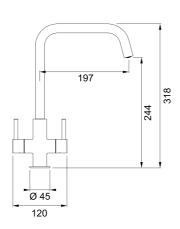


Hestia U-Spout

Tap Height 318mm Spout Reach 197mm Base Diameter **45mm** Tap cut-out Diameter 35mm Suitable for Low Pressure No Pull-Out Spray No Perlator Yes



Chrome 115.0567.655



Tap Collection









Hestia J-Spout

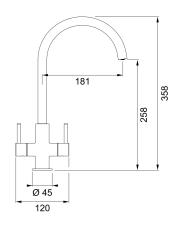
Tap Height 358mm Spout Reach 181mm Base Diameter **45mm** Tap cut-out Diameter 35mm Suitable for Low Pressure No Pull-Out Spray No Perlator Yes



Chrome 115.0567.654



Decor Steel 115.0635.794 £216





175 All prices are inclusive of VAT

Tap Collection









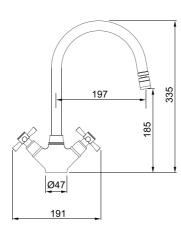


Rotaflow

Tap Height 335mm Spout Reach 197mm Base Diameter 47mm Tap cut-out Diameter 35mm Suitable for Low Pressure **Yes** Pull-Out Spray No Perlator **Yes**



Chrome 115.0251.257 £180













Athena

Tap Height **349mm** Spout Reach 194mm Base Diameter **45mm** Tap cut-out Diameter 35mm Suitable for Low Pressure Yes Pull-Out Spray No Perlator **Yes**



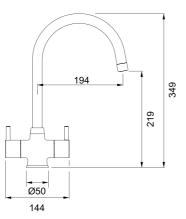
Chrome 115.0311.211 £161



Decor Steel 115.0311.215 £184



Matt Black 115.0659.322 £245











177



Zurich

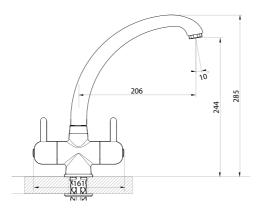
Tap Height **285mm** Spout Reach **206mm** Base Diameter **50mm** Tap cut-out Diameter 35mm Suitable for Low Pressure Yes Pull-Out Spray No Perlator Yes



Chrome 115.0051.172



Decor Steel 115.0061.579





Hoods **Hob Extractor**

Hoods **Downdraft**

Hoods Wall Mounted

Hoods Island

Hoods **Under Cabinet**

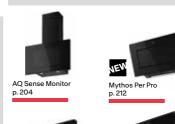
Hoods Ceiling










































Hob Extractors

Mythos 2gether
Mythos Hob Extractor Glass
Maris 2gether
Smart 2gether



Hob Extractor

Twice the advantage.



The best of both worlds with a range of powerful extractors beautifully merged into advanced induction hobs. This clever 2-in-1 solution guarantees maximum functionality and total design freedom.

Plus, it's best-in-class for cleaning: the surface is easy to wipe and the grease filter can be cleaned in the dishwasher. The integral water collector catches up to 200cc of spilled liquid,, while the iron grid of the hood is heat- and scratch-resistant. Also, the flush-mounted cover grid makes it easy to move pots from one cooking zone to another without the need of lifting heavy, hot pots and pan.



VEV

Mythos 2gether Glass and Mythos 2gether

Absolute elegance and top-notch functionality.



The black glass surface, united with the design of the grid makes the Mythos 2gether the perfect solution for beautiful, minimalist and high-end kitchens. But this Hob Extractor is far from being solely beautiful: it's A+++ energy classified, yet the suction power is astounding, with a speed of 680 m3/h and a booster function. It features 4 induction zones of which 2 flexible zones for large pans, 9 levels of heat plus the booster function and timers for all zones. But all this efficiency comes at a mere 72dB at its most intensive setting. Easy to use, to clean and to love. This is our Mythos 2gether.

Maris 2gether

Capable, durable and beautiful.

The Maris 2gether can extract up to 700 m3/hr of air from around your pots and pans located in the hob's four cooking zones. It simply turns the steam upside down and makes it disappear underneath the hob. Its 4 induction zones, 2 of which are flexible for large pans, direct touch control with one slider, 9 levels of heat, booster function and timers for all zones, make cooking extremely easy and satisfying. And the environment will be happy too, as our Maris 2gether is A++ energy rated.





Smart 2gether

Smaller, functional and smart.



The modern and pleasant design, at only 70cm, makes the Smart 2gether able to fit into a standard 60cm cabinet cut-out and leaves more space in the work area for your recipes. But its smaller size doesn't make it any less functional: it features 4 induction zones and 1 flexible zone for large pans, it's easy to control thanks to the direct touch control with one slider and great for any preparation thanks to its 9 heat levels and booster function. The Smart 2gether smartness also shows in its energy efficiency, as it is A++ energy rated and it's quietness, thanks to a reduced noise level.

All prices are inclusive of VAT www.franke.com 184

Mythos

2gether



Note: For the installation of the Mythos 2gether, it is necessary to purchase one of the following kits (see details pg 304)



Recirculating Kit 6 cm 112.0539.568 £ 363 185



Recirculating Kit 10 cm 112.0539.570 £ 375



Aspiration Kit 112.0539.569 £ 266









Black FMY 839 HI 2.0 340.0597.249 £2719

Features: Extraction

Installation type Hob Extractor

Recirculating extraction Yes
Ducted extraction Yes
Rear venting N/A
Energy class A+++

Extraction speeds 8+2 intensive levels
Controls Capacitative Touch

Remote control No

Motor type Multifan A++

Easy-fit N/A

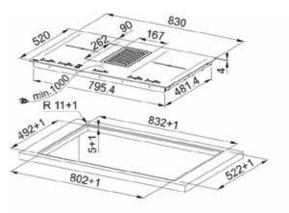
Charcoal Filter (pg 304) Not Included

112.0548.447 ,112.0548.448 or

112.0684.123

Lighting N/A

Speed	Min	Max	Intensive 1	Intensive 2
Air capacity (m ³ /h)	245	505	700	550
Input	35	125	220	140
Noise level (dR)	51	65	72	66



Features: Induction Hob

Dimensions: 830x520mm Cut out: 832x522mm Number of zones: 4

Control: 4 Sliding Touch Controls dedicated

to each cooking zone

Special Functions: **Thawing, Keeping Warm, Melting, Stop & Go, Power Management,**

Flexi Zone

Progressive adjustment from 1 to 9 + Booster

Power: for each cooking zone

4x 220x180 2100W, Booster: 3700W Timer: End of cooking timer for each zone

Total power: consumption 7.4 kW

Child safety

Note: Installation slim-top/flush-mount

Mythos 2gether Glass



Note: For the installation of the Maris 2gether Glass, it is necessary to purchase one of the following kits (see details pg 304)



Recirculating Kit 6 cm 112.0539.568 **£ 363** 187



Back Recirculating Kit 112.0679.887 £236



Aspiration Kit H60 112.0632.523 £ 213











Black FMY 839 HE 340.0679.889 £2950

Features

Installation type Hob Extractor

Recirculating extraction Yes
Ducted extraction Yes
Rear venting N/A
Energy class A+

Extraction speeds 8+2 intensive levels
Controls Capacitative Touch

Remote control N/A

Motor type Multifan A++

Easy-fit N/A

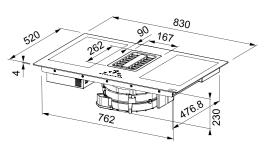
Charcoal Filter (pg 304) Not Included

112.0548.447 ,112.0548.448 or

112.0684.123

Lighting N/A

Speed	Min	Max	Intensive 1	Intensive 2
Air capacity (m ³ /h)	230	470	620	510
Input	30	130	220	170
Noise level (dB)	51	67	73	69



Features: Induction Hob

Dimensions: 830x520mm Cut out: 832x522mm Number of zones: 4

Control: 4 Sliding Touch Controls dedicated

to each cooking zone

Special Functions: **Thawing, Keeping Warm, Melting, Stop & Go, Power Management,**

Flexi Zone

Progressive adjustment from 1 to 9 + Booster

Power: for each cooking zone

4x 220x180 2100W, Booster: 3700W Timer: End of cooking timer for each zone

Total power: consumption 7.4 kW

Child safety

Note: Installation slim-top/flush-mount

All prices are inclusive of VAT www.franke.com 188

Maris 2gether



Note: For the installation of the Maris 2gether, it is necessary to purchase one of the following kits (see details pg 304)



Recirculating Kit 6 cm 112.0539.568 £363 189



10 cm

£375

Recirculating Kit 112.0539.570



Aspiration Kit 112.0539.569 £266



Refill Filter 112.0684.123 £41









Black FMA 839 HI 340.0595.364 £2258

Features

Installation type **Hob Extractor**

Recirculating extraction Yes **Ducted extraction** Yes Rear venting N/A **Energy class** A++

Extraction speeds 8 + 2 intensive levels **Capacitative Touch** Controls

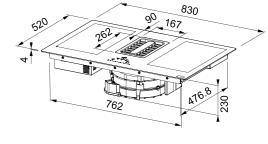
Remote control N/A

Motor type Multifan A++

Easy-fit N/A

Charcoal Filter (pg 304) Not Included

Lighting N/A



Speed	Min	Max	Intensive 1	Intensive 2
Air capacity (m ³ /h)	245	505	700	550
Input	35	125	220	140
Noise level (dB)	51	65	72	66

Features Cooktop:

Dimensions: 830x520mm Cut out: see template

Number of zones: 4

Control: 4 Sliding Touch Controls dedicated

to each cooking zone

Special Functions: Keeping Warm, Stop & Go, Power Management,

Progressive adjustment from 1 to 9 + Booster

Power: for each cooking zone

4x 220x180 2100W, Booster: 3700W Timer: End of cooking timer for each zone

Total power: consumption 7.4 kW

Child safety

Note: Installation slim-top/flush-mount

All prices are inclusive of VAT www.franke.com 190

Smart 2gether



Note: For the installation of the Smart 2gether, it is necessary to purchase one of the following kits (see details pg 304)



Recirculating Kit H100: 112.0678.323 **£375** H60: 112.0678.324 £314



Back Recirculating 112.0679.887 £236



Aspiration Kit 112.0539.569 £266

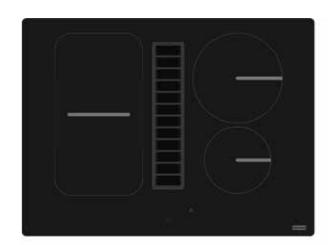


Aspiration Kit H60 112.0632.523 £ 213

Refill Filter 112.0684.123 £41











Features

Installation type **Hob Extractor**

Recirculating extraction Yes **Ducted extraction** Yes Rear venting N/A **Energy class** A++

Extraction speeds 8 + 2 intensive levels **Capacitative Touch** Controls

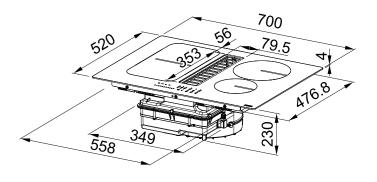
Remote control N/A

Motor type Multifan A++ Easy-fit

N/A

Charcoal Filter (pg 304) Not Included

Lighting N/A



Speed	Min	Max	Intensive 1	Intensive 2
Air capacity (m ³ /h)	230	350	500	630
Input	40	75	125	220
Noise level (dB)	49	57	65	71

Features Cooktop:

Dimensions: 700x520mm Cut out: see template Number of zones: 4

Control: 4 Sliding Touch Controls dedicated

to each cooking zone

Special Functions: Keeping Warm, Stop & Go, Power Management,

Bridge, Flexi Zone

Progressive adjustment from 1 to 9 + Booster

Power: for each cooking zone

4x 220x180 2100W, Booster: 3700W Timer: End of cooking timer for each zone

Total power: consumption 7.4 kW

Child safety

Note: Installation slim-top/flush-mount

191 All prices are inclusive of VAT www.franke.com 192



Hoods

000	D
200	Downdraft
203	AQ Sense Vertical Monitor
205	AQ Sense Vertical
207	Maris Drip Free
211	Mythos Per Pro
213	Mythos Pro
215	Mythos Vertical Air Hub
217	Maris Pro
219	Maris Matt Pro
221	Evo Plus
223	Mythos T shape Air Hub
225	Avant Silence Wall
227	Format 45
229	Joy
231	Smart Wall
233	Smart Suspended
237	Mythos T-Shelf
239	Avant Silence Island
241	Mythos 2 Bars
243	AQ Sense Ceiling
245	Mythos Ceiling Air Hub
249	Mythos Full Light
251	Maris Ceiling
253	Atmos Steam Off
255	Box Premium
257	Box EVO
259	Integrata
261	T-Glass Linear Island
263	T-Glass Nice
265	T-Glass Ray
	•



Mythos Air Hub

The purest air.



An extractor hood and air purifier system all in one. When you think of clean air in your kitchen you usually think of cooking odours, which our Air Hub range removes quickly and effectively, but you rarely think of other polluting elements. Thanks to two separated air streams and two dedicated UV-C lights, the Air Hub hoods remove 99.99% of viruses and bacteria from your kitchen, leaving the air nice to smell and safe to breath.

With our Air Hubs, clean air is served.




Energy efficient and powerful

Thanks to their energy efficiency, our hoods have an eye for the environment, but they do not give up on efficiency, thanks their powerful blowers.

No ozone production

As confirmed by the University of Siena's laboratories*, our Air Hub removes up to 99.99% of viruses and bacteria thanks to UV-C lighting, with no ozone production and in total safety.





Air purification function

MANUAL

Start the purifying of the air. You can switch off manually, or it will automatically switch off after 24 hours

» INTENSIVE

Maximum speed of purifying in the shortest possible time. Switches off automatically.

WIGHT

Long cycle for complete purification with the minimum level of noise. Automatically switches on each night.



Mythos Air Hub T-shape



Mythos Air Hub Vertical



 ${}^{\star}\text{Laboratory tests carried out on E.coli and Staphylococcus aureus by the University of Siena.}$

All prices are inclusive of VAT www.franke.com 196

Sound Pro

Blower

Pleasing the most difficult ears.



Enjoy your kitchen at its best and live it to the fullest, thanks to a blower that won't bother your ears. Franke has carried out in-depth studies on the noise levels and sound frequencies of its blowers, searching for an optimal solution. Following extensive research, it succeeded in developing the latest generation technology, capable of making a more pleasant sound thanks to a reduced disturbance caused by high frequency, and, on certain models, to even contain the noise of the hood.



Turn on the hood and simply forget about it.

No vortex


Thanks to an innovative design, the new blower significantly reduces turbulence and vortex of the internal air flow.

Less noise

At maximum power, the new technology limits the noise threshold of the hood up to -6db*, or if you prefer, half the noise your ears perceive.

Better sound

The sound produced, reducing the disturbance caused by high frequencies, becomes deeper and more pleasant.



All prices are inclusive of VAT www.franke.com 198

Downdraft



The motorised Downdraft hood allows for an unobtrusive, subtle kitchen style. The motor is situated in the cabinet underneath the hob which can be vented externally, or in recirculating mode.



MYTHOS





Features

Installation type Downdraft Recirculating extraction Yes **Ducted extraction** Yes Rear venting N/A **Energy class** В Extraction speeds 4 + Boost

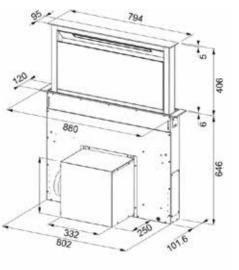
Capacitative Touch Controls Remote control No

Energy 800+ Motor type

Easy-fit N/A Charcoal Filter (pg 304) Not Included 112.0262.703

Lighting **LED Bar**

Max Intensive Speed Min 670 Air capacity (m³/h) 160 420 270 Input 65 190 38 57 69 Noise level (dB)



AQ Sense Range

The hood every home deserves.



Keep clean the air you breathe

The entire range of our AQ SENSE hoods feature an air quality sensor to constantly monitor VOCs (volatile organic compounds), air temperature and humidity and are designed to activate automatically when unsafe levels are detected. Furthermore, through the Franke Cloud app, you can receive real-time and constant information on the quality of the air in your kitchen. The same app also allows you to control the hood's functions via any mobile phone or tablet: turn on and off, adjust the suction speed or adapt the light settings to create a perfect environment.



Air quality sensor

Constantly monitors VOCs (volatile organic compounds), air temperature and humidity



A hood with a view*

Enjoy a 21.5" display and browse the web.



Auto function

Save energy: the suction speed will automatically start at the right level for what you are cooking and it will work until the air quality reaches a satisfactory level.



Multiple timer*

Keep track of time! And manage more than one timer at a time.



Voice control** compatible

Control your hood with just your voice!
Perfect for when your hands are busy
preparing and cooking your favorite dishes.



Your photos*

Enjoy your family moments on the wide screen and personalize your hood's background.



Touch Display*

In addition to keeping you constantly informed on air quality, it also allows you to easily control the hood, having its numerous features at your fingertips.



Built-in browser*

Browse the web to find the best recipes, listen to your favourite music, check on the weather or the news and get access to a world of online content



Dimmerable light*

Adjust the intensity of the light to create the perfect ambience.



Camera*

Link your Wi-Fi camera and keep everything under control.


All prices are inclusive of VAT www.franke.com 202

^{*} Exclusive feature to AQ Range FKAS A80 BK

^{**}Voice control devices not included

AQ Sense

Monitor



The AQ Sensor Wall Hood will constantly monitor the air quality within your kitchen and adjust the ventilation to suit. It will measure temperature, humidity and the presence of VOC's (volatile organic compounds which are harmful to health) and adjust accordingly. The AQ Sensor Wall Hood also boasts WIFI connectivity and 21" colour touch screen to enable you to watch your favourite videos and recipes via a web browser while you are cooking.

This hood is also app-enabled allowing you to control the settings via your mobile phone, or alternatively use Amazon Alexa!









00:00











Features

Installation type Wall Recirculating extraction Yes **Ducted extraction** Yes Rearventing N/A **Energy class** Α Extraction speeds 3+i

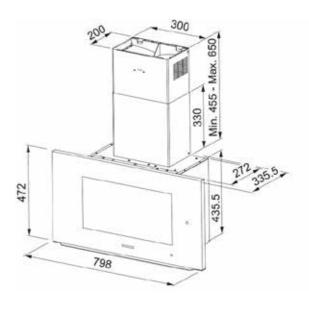
Controls Touch, Vocal Control, Mobile App

Remote control Yes-optional Motor type Sound Pro+ Easy-fit N/A

Charcoal Filter (pg 304) Not Included 112.0016.755

Lighting 2 x LED

Max Intensive Speed Min Air capacity (m³/h) 280 580 740 160 240 250 Noise level (dB) 48 62 67









AQ Sense

Vertica



The AQ Sense Vertical Wall Hood will ensure your kitchen is clean and safe. By monitoring humidity, and levels of VOC's (volatile organic compounds) this hood will auto-activate when acceptable levels are exceeded.

Operating the hood could not be simpler and can be contolled by your mobile phone app or even by talking to your Amazon Alexa!









00:00











Features

Installation type Wall Recirculating extraction Yes **Ducted extraction** Yes Rear venting No Energy class A+ Extraction speeds 3+i

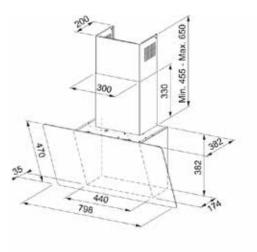
Controls Touch, Vocal Control, Mobile App

Remote control Yes-optional Motor type Sound Pro+ Easy-fit No

Charcoal Filter (pg 304) Not Included 112.0016.755

Lighting 2 x LED

Speed Min Max Intensive Air capacity (m³/h) 300 620 770 150 240 250 Input 48 63 68 Noise level (dB)









Maris


Drip Free



Exclusive design combining together matt and glossy black. The control panel is glossy while the lower section is matt to hide finger prints.

DRIP FREE THERMO-RESISTANCE BUTTON

At the touch of a button the heated glass panel stops condensation while the shape of the frontal filter area prevents drips forming. A simple touch of a button takes care of condensation, ensuring nothing drips down onto the hob or into your food.











Features

Installation type
Recirculating extraction
Ducted extraction
Rear venting
Energy class
Extraction speeds
Controls

Wall
Yes
No
A

Extraction speeds
Capacitati

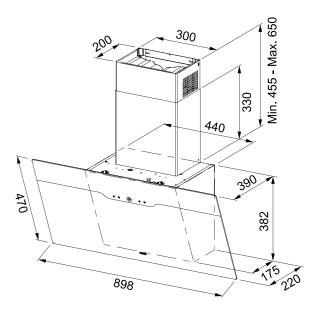
Controls Capacitative Touch Remote control N/A

Motor type Sound Pro+
Easy-fit No

Charcoal Filter (pg 304) Included 112.0016.755

Lighting 2xLED

Speed	Min	Max	Intensive
Air capacity (m ³ /h)	290	600	740
Input	150	240	250
Noise level (dB)	48	63	68





207 All prices are inclusive of VAT www.franke.com 208

00:00

პ<u>:</u>

<u>₹</u>

Vertical Pro Hoods

Get to know the all-new angles of performance.



Our Maris and Mythos families welcome an even more premium range. Meet the new Vertical Pro high-performance hood range featuring more power, wider shapes, and better cleaning solutions. Thanks to the Sound-Pro blower, a new, one-of-a-kind filter and wider dimensions it is now quick and easy to access the inner parts of the hood. The new design of the hood's body allows a more powerful suction of cooking fumes, an easier cleaning and a brighter cooking area.

Discover the Vertical Pro exclusive features:

- Great sturdiness
- The hood's structure integrates perfectly with your kitchen' splashback
- Better illumination on the hob
- Easier access for cleaning and maintenance
- Larger filter size for a more powerful vapour suction

Mythos





Mythos Perimetral Pro

Mythos Pro and Pro Perimetral

The exclusive premium range of our Mythos segment, available in the 90 cm size, now proudly offers LED bars able to brighten the whole induction hob; the Tunable White with dimmer function; the double intensive-aspiration producing a mere 56 DB at maximum speed, and the high-performance filter is included. Will you choose to go for the best-in-class A+++ Energy Rated Mythos Pro Perimetral or the stylish Mythos Pro, available in its exclusive matt black and stainless steel stripes?

Maris

Maris Matt Pro and Pro

The functional and durable Mythos range is available in both 80 or 90cm sizes, features 2 LED dimmable spotlight to brighten your whole induction hob and the Charcoal Filter (pg 304)s come as standard. Both are A+ energy-rated and are easy on the ears too, producing only 56 DB at maximum speed. Will your kitchen display an elegant Maris 2.0 Pro with its intuitive digit interface or the exclusive enamelled Matt Black panel of the Maris Pro Matt?



Maris Matt Pro



Maris Pro

Control it with the Franke@Home App



All prices are inclusive of VAT www.franke.com 210

Mythos

211

Per Pro















00:00









www.franke.com 212



Installation type Wall
Recirculating extraction Yes
Ducted extraction Yes
Rear venting No
Energy class A++
Extraction speeds 3+2i

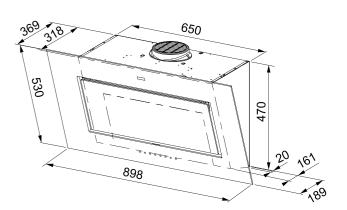
Controls Capacitative Touch

Remote control No

Motor type Sound Pro Brushless

Easy-fit No Charcoal Filter (pg 304) Yes

Lighting 1x Dimmable LED Bar



Speed	Min	Max	Intensive 1	Intensive 2	Chimneys
Air capacity (m ³ /h)	230	450	880	740	112.0683.833
Input	8	30	170	100	112.0683.832
Noise level (dB)	41	56	71	67	

All prices are inclusive of VAT

Mythos

Pro





213















00:00

24h

3≛







FMY PRO 907 FM BK/IX 330.0682.352



Features

Installation type Wall Recirculating extraction Yes Ducted extraction Yes Rearventing No Energy class A++ Extraction speeds 3+2i

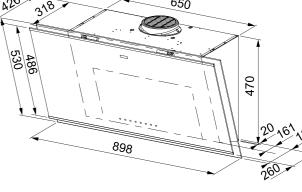
Controls **Capacitative Touch** No

Remote control

Motor type Sound Pro Brushless Easy-fit No

Charcoal Filter (pg 304) Yes 112.0016.755

Lighting 2 x LED



Speed	Min	Max	Intensive 1	Intensive 2
Air capacity (m ³ /h)	230	450	880	740
Input	8	30	170	100
Noise level (dB)	41	56	71	67

himneys 2.0683.832 2.0683.833

All prices are inclusive of VAT

Mythos Vertical **Air Hub**











00:00















Features

Installation type Wall Recirculating extraction Yes **Ducted extraction** Yes **Rear venting** No Energy class A+ Extraction speeds 3+i

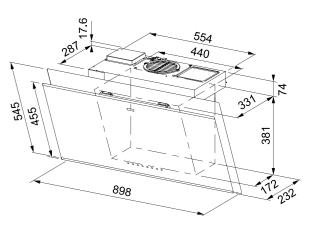
Controls **Capacitative Touch**

Remote control Motor type

Radial Purifier Easy-fit


Charcoal Filter (pg 304) No Lighting 2 x LED


Speed	Min	Max	Intensiv
Air capacity (m ³ /h)	250	470	800
Input	160	130	270
Noise level (dB)	48	57	69



215

Maris Pro





Features

Installation type Wall
Recirculating extraction
Ducted extraction Yes
Rear venting No
Energy class A+
Extraction speeds 3+i
Controls Canacitati

Controls Capacitative Touch

Remote control N/A

FMA PRO 907 BK 325.0682.357

£1050

Motor type Sound Pro ++

Easy-fit No

Charcoal Filter (pg 304) Included 112.0016.755

Lighting 2 x LED

Speed	Min	Max	Intensive	Chimneys
Air capacity (m ³ /h)	270	450	790	112.0683.832
Input	160	240	270	112.0683.833
Noise level (dB)	46	56	68	

217 All prices are inclusive of VAT www.franke.com 218

Matt Pro





MARIS





Black FMA PRO 807 BK/BK MATT 325.0682.356 £880









Black FMA PRO 907 BK/BK MATT 325.0682.355 **£940**



Features

Installation type Wall Recirculating extraction Yes Ducted extraction Yes Rearventing No Energy class A+ Extraction speeds 3+i

Controls **Capacitative Touch**

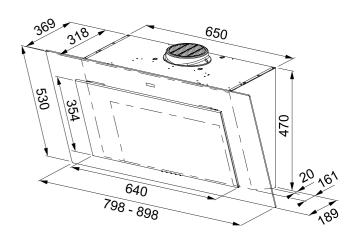
Remote control N/A

Motor type Sound Pro A++

Easy-fit

No Charcoal Filter (pg 304) Included 112.0016.755 Lighting

1x Dimmable LED



Speed	Min	Max	Intensive
Air capacity (m³/h)	270	450	790
Input	160	240	270
Noise level (dB)	46	56	68

Chimneys 112.0683.833 112.0683.832

219 www.franke.com 220 All prices are inclusive of VAT

Evo Plus



















White HOOD FPJ 625 V WH/SS2 FRANKE 330.0528.065 £537



Features

Installation type Wall
Recirculating extraction Yes
Ducted extraction Yes
Rear venting No
Energy class A+
Extraction speeds 3+i

Controls Capacitative Touch

Remote control N/A

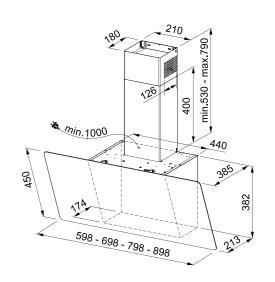
Motor type Sound Pro A++

Easy-fit No

Charcoal Filter (pg 304) Included 112.0016.755

Lighting 2xLED


Speed	Min	Max	Intensive
Air capacity (m ³ /h)	280	470	800
Input	160	230	270
Noise level (dB)	48	57	69



00:00

<u></u>

Mythos T Shape **Air Hub**









00:00













FTMY AH BK MATT F90 325.0679.323 £1075



Features

Installation type Wall Recirculating extraction Yes **Ducted extraction** Yes Rearventing No Energy class Α Extraction speeds 3+i

Controls **Capacitative Touch**

Remote control

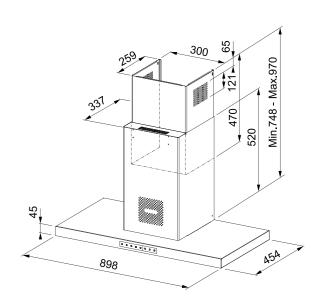
Motor type **Radial Purifier**

Easy-fit

Charcoal Filter (pg 304) Included 112.0016.756

Lighting 2 x UVC

Speed	Min	Max	Intensive
Air capacity (m ³ /h)	280	580	740
Input	150	240	250
Noise level (dB)	56	68	72



Avant Silence





NOISE REDUCTION AND SOUND QUALITY OPTIMISATION

Thanks to an innovative design, the new motor significantly reduces the turbulence of the internal air flow. Also includes additional adjustable light temperature control 3000K and 24 hour air circulation mode. At maximum power, the new technology limits the noise threshold of the hood up to -6db, but it doesn't stop there. It also optimizes the sound produced, reducing the disturbance caused by high frequencies.











00:00









Chimney Extension: 112.0017.983 £156

Features

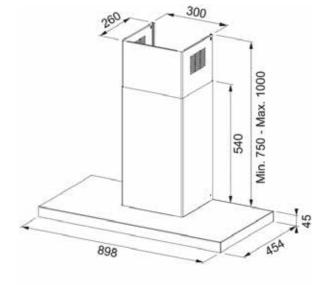
Installation type Wall Recirculating extraction Yes **Ducted extraction** Yes **Rear venting** No **Energy class** A+ Extraction speeds 3+i

Controls **Capacitative Touch** Remote control Yes-optional Motor type Sound Pro++ Easy-fit

Charcoal Filter (pg 304) Included 112.0016.756

Lighting 2 x LED

Max Intensive Speed Min 470 Air capacity (m³/h) 255 750 165 240 270 Noise level (dB) 45 57



Format 45





























Features

Installation type T-Shape Wall Recirculating extraction Yes **Ducted extraction** Yes **Rear venting** No Energy class В Extraction speeds 3+i Controls **Push Button**

Remote control No

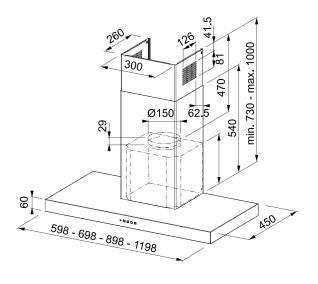
Motor type Sound Pro 800

Easy-fit No

Charcoal Filter (pg 304) **Not Included** 112.0016.756 2 x LED

Lighting

Speed	Min	Max	Intensiv
Air capacity (m ³ /h)	290	610	710
Input	130	210	250
Noise level (dB)	50	66	69













SMART











Features

Installation type T-Shape Wall Recirculating extraction Yes **Ducted extraction** Yes

Rear venting No Energy class D Extraction speeds 3

Controls **Square Push Buttons**

Remote control No

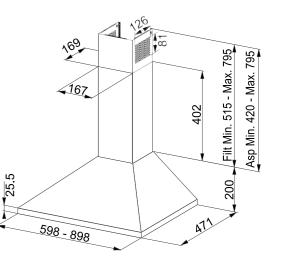
Motor type Easy-fit New Smile 450

No

Charcoal Filter (pg 304) Not Included 112.0067.942 2 x LED

Lighting

Speed	Min	Max	Intensive
Air capacity (m ³ /h)	255	330	430
Input	95	125	145
Noise level (dB)	58	62	67



Smart Wall



















White FSMS WALL F42 WH MATT 335.0689.672 £1165

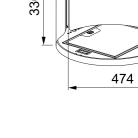


Features

Installation type Wall
Recirculating extraction
Ducted extraction
Rear venting
Energy class
Extraction speeds
Controls
Wall
Yes
No
A
3+i
Push But

Controls Push Button
Remote control No

Motor type
Easy-fit
Charcoal Filter (pg 304)
Lighting
Sound Pro+
No
Yes
2 x LED



Ø 420

Speed	Min	Max	Intensive
Air capacity (m ³ /h)	270	580	740
Input	150	240	250
Noise level (dB)	53	66	70

231 All prices are inclusive of VAT www.franke.com 232

Smart

Suspended









Stainless Steel FSMS 42 SS/BK MATT 345.0654.870 £1064







Black FSMS 42 BK MATT 345.0654.933 **£1064**

Features

Installation type Island Recirculating extraction Yes **Ducted extraction** No **Rear venting** No Energy class Α Extraction speeds 3+i

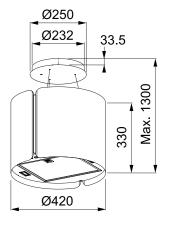
Controls **Push Button** Remote control N/A

Motor type Sound Pro+ Easy-fit No

Charcoal Filter (pg 304) **Included** 112.0067.755

Lighting 2 x LED

Speed Min Max Intensive Air capacity (m³/h) 270 580 740 150 250 240 53 Noise level (dB) 66 70



Mythos T-Shelf

Powerful, beautiful organisation.



The purpose of design is to blend functionality and beauty, our Mythos T-Shelf island hood makes this aim its own. Industrial-styled lines meet smoky glass shelves, combining rigour and lightness in the look with a perfect 360° use of the hood, thanks to the symmetrical position of the user interface and lights.



LED Light bars

Create the perfect atmosphere with two LED light bar with dimmable function.



Intensive Speed

Enjoy your living area thanks to the Sound Pro Blower. Silence at maximum performance.



Integrated style

Matt black grease filters perfectly matching the hood design.



Smoky glass shelves

Customise and organise the space in your kitchen.





All prices are inclusive of VAT www.franke.com 236

<u></u>

Mythos

T-Shelf











Stainless Steel /Black FMY BK MATT F180 FRANKE 325.0678.073 £2875



Features

Installation type Island Recirculating extraction Yes Ducted extraction Yes Rearventing No **Energy class** Α Extraction speeds 3+i

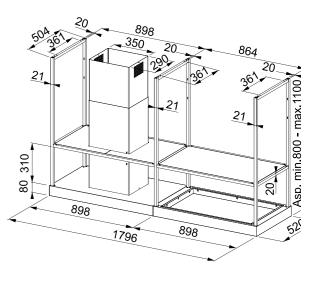
Controls **Push Button** Remote control No

Motor type Sound Pro + Easy-fit No

Charcoal Filter (pg 304) Yes

Lighting 2 x LED Bar

Speed	Min	Max	Intensiv
Air capacity (m ³ /h)	280	600	750
Input	150	240	250
Noise level (dB)	50	66	70



MYTHOS







Avant Silence



NOISE REDUCTION AND SOUND QUALITY OPTIMISATION

Thanks to an innovative design, the new motor significantly reduces the turbulence of the internal air flow. Also includes additional adjustable light temperature control 3000K and 24 hour air circulation mode. At maximum power, the new technology limits the noise threshold of the hood up to -6db, but it doesn't stop there. It also optimizes the sound produced, reducing the disturbance caused by high frequencies.



Features

Installation type Island Recirculating extraction Yes **Ducted extraction** Yes **Rear venting** No Energy class A+ Extraction speeds Controls

Capacitative Touch Remote control N/A

Motor type Sound Pro++ Easy-fit

Charcoal Filter (pg 304)

Included 112.0016.756

Lighting

Speed	Min	Max	Intensive
Air capacity (m ³ /h)	285	470	750
Input	165	240	270
Noise level (dB)	48	57	68




SOUND PRO HUSH, it's cooking time!

As kitchens become places for meeting and sharing moments at home, hoods increasingly need to combine high performances with silent motors. Following in-depth studies and extensive research, Franke developed a solution: Sound PRO.

All prices are inclusive of VAT www.franke.com 240

Mythos

2 Bars

































Features

Installation type Ceiling Recirculating extraction Yes **Ducted extraction** Yes Rearventing No **Energy class** A+ Extraction speeds 3+2i

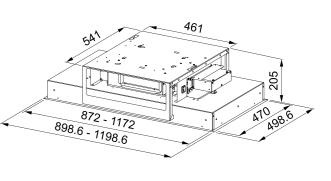
Controls Touch, Vocal Control, Mobile App **Push Button**

Yes-Included Remote control MULTIFAN A++ Motor type Easy-fit

Charcoal Filter (pg 304) Not Included 112.0339.360

Lighting 2 x LED

Speed	Min	Max	Intensive 1	Intensive 2
Air capacity (m ³ /h)	200	400	720	520
Input	15	85	250	220
Noise level (dB)	43	59	72	65






All prices are inclusive of VAT



AQ Sense

Ceiling



The AQ-Sense Ceiling hood keeps the air in your home clean - constantly monitoring air quality and activating automatically if unsafe levels are detected. Constantly monitors VOC (Volatile Organic Compounds), air temperature and humidity to ensure your kitchen and home remain a fresh and pleasant environment. There's an auto and 24 hour function, Franke Cloud App and is also Alexa compatible so controlling the hood is easy with either voice or remote control.







00:00













Features

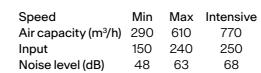
Installation type Ceiling Recirculating extraction Yes **Ducted extraction** Yes **Rear venting** No **Energy class** Α Extraction speeds 3+i

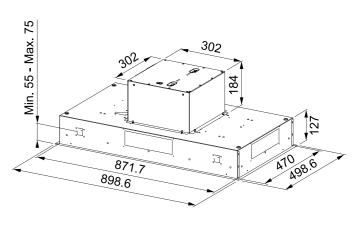
Controls Voice Control, Mobile APP, **Push Button**

Remote control Yes-Included Motor type Sound Pro A+ Easy-fit Yes

Charcoal Filter (pg 304) Not Included 112.0016.755

Lighting 2 x LED











Mythos Ceiling Air Hub























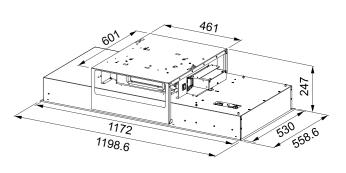
Installation type	Ceiling
Recirculating extraction	Yes
Ducted extraction	Yes
Rearventing	No
Energy class	A+
Extraction speeds	3+2i
O	

Voice Control, Mobile APP, Controls **Push Button**

Remote control Yes-Included Motor type **MULTIFAN A++** Easy-fit Yes

Charcoal Filter (pg 304) No Lighting 1x LED Bar

Speed Max Intensive 1 Intensive 2 Air capacity (m³/h) 190 400 700 530 15 85 250 220 72 66 Noise level (dB) 43 60








Mythos Full Light

See your kitchen under a new light.



Our Mythos Full Light is all you will need to see your kitchen under a new light. Its full light panel can immerse your entire environment into 5 different brightening hues, selectable with the complimentary remote control or via any of your smart devices and the Franke@ Home app.

The idea of giving your kitchen the maximum sensation of space led to the entire development of this new ceiling hood, which makes its minimal design one of its biggest prides. With a slim stainless-steel frame, the hood lets air flow freely in the environment but is also ready to make you forget any cooking odour within just a few moments, thanks to the functionality of the perimetral aspiration.

Less really is more.



Premium quality

High-end premium stainless-steel and elegant white glass give a high-end look to this ceiling hood and to your kitchen.



Create your environment

The full light panel is tunable to 5 shades of white thanks to the Tunable White function, to make your kitchen match any mood and moment.



At your service

Control your hood with the Franke@Home app or with the included remote control.



Seamless & integrated

Cook in total freedom! You won't even notice the beautifully integrated hood on your ceiling, except for when you need to extract cooking odours or if want more light in the room.


Control it with the Franke@Home App



All prices are inclusive of VAT www.franke.com 248

Mythos

Full Light









00:00







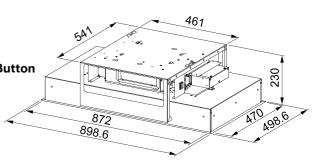


FCMY 90C WHG A FL 350.0679.886 £1800



Features

Installation type Ceiling Recirculating extraction Yes **Ducted extraction** Yes Rearventing No Energy class Extraction speeds Voice Control, Mobile APP, Push Button Controls Remote control Yes-Included MULTIFAN A++ Motor type Easy-fit Charcoal Filter (pg 304) Not included 112.0339.360 Lighting 1x LED Panel



Min	Max	Intensive	Intensive 2
200	400	720	520
15	85	250	220
43	59	72	65
	200	200 400 15 85	200 400 720 15 85 250





Maris Ceiling















24h









Features

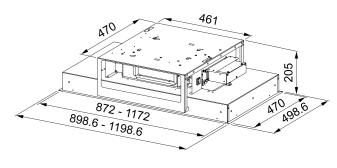
Installation type Ceiling Recirculating extraction Yes **Ducted extraction** Yes **Rear venting** No **Energy class** A+ Extraction speeds 3+2i

Controls **Voice Control Mobile APP, Push Button**

Remote control Yes-Included MULTIFAN A++ Motor type Easy-fit Yes

Charcoal Filter (pg 304) Not included 112.0339.360

Lighting 6 x LED



Speed	Min	Max	Intensive 1	Intensive 2
Air capacity (m ³ /h)	200	400	720	520
Input	15	85	250	220
Noise level (dB)	43	59	72	65







Atmos

Steam Off









Stainless Steel/Glass ATMOS 604 305.0504.069 £906







Stainless Steel/Glass ATMOS 904 305.0504.066 £953



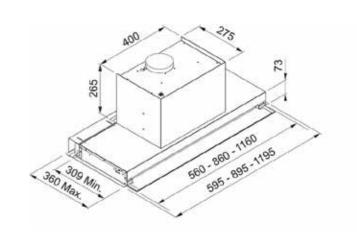
Features

Installation type **Built-In** Recirculating extraction Yes Ducted extraction Yes Rearventing No Energy class Α Extraction speeds 3+i Controls **Buttons** Remote control Yes-Optional Motor type Energy C Easy-fit Yes

Charcoal Filter (pg 304) Not Included 112.0542.064 £50

Lighting 2 x LED

Speed	Min	Max	Intensive
Air capacity (m ³ /h)	140	320	430
Input	80	100	125
Noise level (dB)	52	66	70





Note: Patented Steam Control Function to reduce and relieve condensation.

253 www.franke.com 254 All prices are inclusive of VAT

Box

Premium



Minimalistic design with no visible controls for a perfect cleanability and features remote and voice control. Its adjustable white LED lighting makes it an elegant and exceptionally efficient choice.

Cooks can also link the Box Flush Premium to any Alexa or Google Home compatible device, allowing access to some features using just voice – leaving hands free to focus on the cooking.





Stainless Steel

305.0665.368

FBFP XS A52

£645













Features

Installation type
Recirculating extraction
Pucted extraction
Rear venting
Energy class
Extraction speeds
Ruilt-In
Yes
Yes
No
Bear venting
Bear venti

Controls Voice Control, Mobile APP,
Push Buttons

Remote control
Motor type
Sound Pro 800
Easy-fit
Yes-Included
Sound Pro 800
Yes

Charcoal Filter (pg 304) Not Included 112.0016.755

Lighting LED Bar

Speed	Min	Max	Intensive
Air capacity (m ³ /h)	280	570	670
Input	130	210	250
Noise level (dB)	47	63	66

Features

Installation type Recirculating extraction Yes
Ducted extraction Yes
Rear venting No
Energy class A
Extraction speeds 3+i

Controls Voice Control, Mobile APP

Remote control
Motor type
Easy-fit

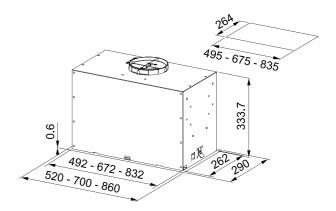
Yes-Included
Sound Pro A+
Yes

Charcoal Filter (pg 304) Not Included 112.0016.755

2 x LED Bar

Lighting

Speed	Min	Max	Intensive
Air capacity (m ³ /h)	290	610	720
Input	150	240	250
Noise level (dB)	47	64	68







Box EVO









Features Box Flush Evo 52cm

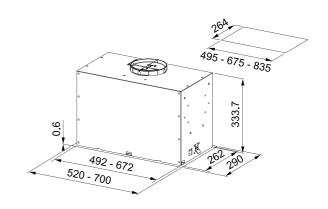
Built-In Installation type Recirculating extraction Yes Yes **Ducted extraction** Rearventing No В **Energy class** Extraction speeds 3+i **Push Button** Controls N/A Remote control Sound Pro 800 Motor type Yes Easy-fit Charcoal Filter (pg 304) Not Included 112.0016.755 **LED Bar** Lighting

Speed	Min	Max	Intensive
Air capacity (m ³ /h)	280	570	650
Input W	130	210	240
Noise level (dB)	47	64	67

Features Box Flush Evo 70cm

Installation type **Built-In** Recirculating extraction Yes Yes **Ducted extraction** No **Rear venting** В **Energy class** 3+i Extraction speeds **Push Button** Controls N/A Remote control Motor type Sound Pro 800 Easy-fit Yes Charcoal Filter (pg 304) **Not Included** 112.0016.755 **LED Bar** Lighting

Speed	Min	Max	Intensive
Air capacity (m ³ /h)	280	540	620
Input W	130	210	240
Noise level (dB)	47	64	67



Integrata











Features

Installation type **Built-In** Recirculating extraction Yes **Ducted extraction** Yes Rear venting No Energy class Extraction speeds С 3 Controls Slider Remote control No

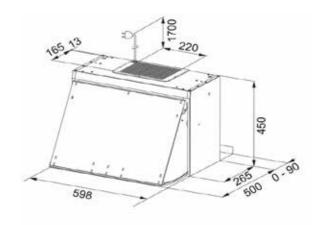
Motor type Sound Pro 600

Easy-fit No

Charcoal Filter (pg 304) Not Included 112.0016.755

Lighting 2 x LED

Speed	1	2	3
Air capacity (m ³ /h)	250	390	580
Input	80	105	160
Noise level (dB)	46	54	62



T-Glass Linear Island









Stainless Steel FGL 925 I XS NP 325.0590.061 £687



Features

Installation type T-Shape Island

Recirculating extraction Yes
Ducted extraction Yes
Rear venting No
Energy class B
Extraction speeds 3+i
Controls Push Button

Remote control No
Motor type Sound Pro 800
Easy-fit No

Charcoal Filter (pg 304) Not Included 112.0016.756

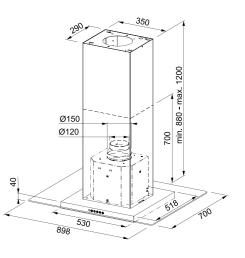
Lighting 4 x LED

 Speed
 Min
 Max
 Intensive

 Air capacity (m³/h)
 300
 600
 700

 Input
 130
 210
 250

 Noise level (dB)
 52
 67
 70



All prices are inclusive of VAT www.franke.com 262

T-Glass Nice

















Features

Installation type T-Shape Wall Recirculating extraction Yes
Ducted extraction Yes
Rear venting No
Energy class B
Extraction speeds 3+i
Controls Push Button

Remote control No

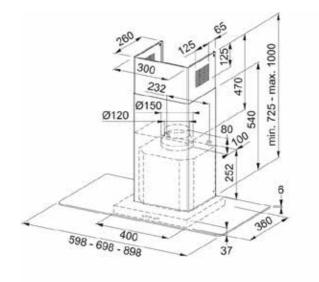
Motor type Sound Pro 800

Easy-fit Yes

Charcoal Filter (pg 304) Not Included 112.0016.756

Lighting 2xLED

Speed	Min	Max	Intensive
Air capacity (m ³ /h)	300	600	700
Input	130	210	250
Noise level (dB)	52	67	70



T-Glass

















Features

Installation type T-Shape Wall Recirculating extraction Yes Ducted extraction Yes **Rear venting** No Energy class В Extraction speeds 3+i Controls **Push Button**

Remote control No

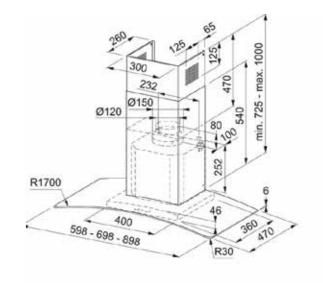
Motor type Sound Pro 800

Easy-fit Yes

Charcoal Filter (pg 304) Not Included 112.0016.756

Lighting 2 x LED

Speed	Min	Max	Intensiv
Air capacity (m ³ /h)	300	600	700
Input	130	210	250
Noise level (dB)	52	67	70



Appliances Overview

Oven **Overview**

Hobs Gas

Hobs Induction

























MYTHOS











DUNE

Mythos

Steam



reddot winner 2021









Mythos Steam FMY 99 HS XS 116.0613.706 £1690



FMY 99 HS BK 116.0613.707 £1740

Accessory: Descaler Kit 112.0639.719 £XX





Type: Multifunction

Energy efficiency class: A+ Maximum cavity capacity: 73 lt Control panel: Display is TFT full

touch in colours

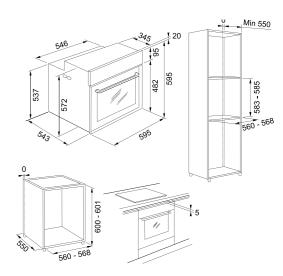
Number of functions: 19 Cookassist: 60

Special functions: 15 Door: Smooth2close

Inner door: Full glass Guides: 1 telescopic guide Equipment: 2 grids, 1 tray, 1 steam

tray, 1 deep tray

Notes: Steam cleaning system





A steamy solution

The special new steam function allows you to cook more calorie-conscious food, with no loss of flavour. And with the large internal capacity you'll have more space to steam or bake different dishes at the same time.



Telescopic Guides

Taking a hot baking tray from the oven is not an easy task. You can customise your oven and add guides as an accessory on as many levels as you want.



Smooth2Close System The door of the Mythos oven closes softly, silently and precisely.

Mythos Pyrolytic









Mythos Pyrolytic Touch FMY 99 P XS 116.0613.708 £1080



FMY 99 P BK 116.0613.709 £1115



Type: Multifunction
Energy efficiency class: A+
Maximum cavity capacity: 73 lt
Control panel: Display is TFT full
touch in colours
Number of functions: 10
Cookassist: 42
Functions: 17
Special functions: 15
Door: Smooth2close
Inner door: Full glass
Guides: 1 telescopic guide
Equipment: 2 grids, 1 tray, 1 deep tray

Notes: Pyrolytic self-cleaning system









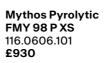












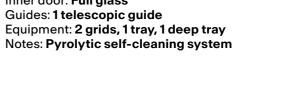


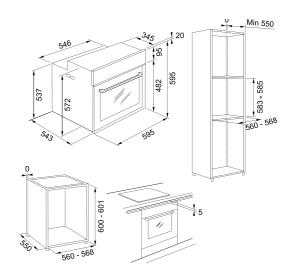
FMY 98 P BK 116.0606.102 £970



Type: Multifunction
Energy efficiency class: A+
Maximum cavity capacity: 73 lt
Control panel: white LCD displayand
push-pull knobs
Number of functions: 10
Cookassist: 9
Door: Smooth2close
Inner door: Full glass
Guides: 1 telescopic guide
Equipment: 2 grids, 1 tray, 1 deep tray








Mythos

Combi









Mythos Combi FMY 45 MW 131.0606.105 £1240



FMY 45 MW 131.0632.660 £1280



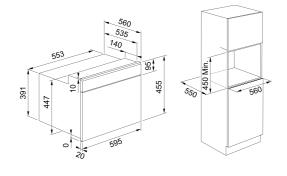
Type: Combi Microwave Maximum cavity capacity: 40 lt Control panel: Push-Pull Knobs with **LCD Display** Number of functions: 9 Cookassist: 10 Functions: 9 Special functions: 7 Door: Smooth2close Inner door: Full glass Guides: N/A Equipment: Glass turn table, grill grid,

steam box container, baking tray,

cover plate













Mythos Warming Drawer FMY 14 DRW XS

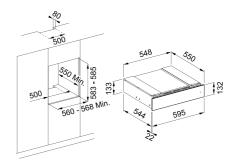
131.0611.212 £560



Cavity Capacity: 16 It Load Capacity: 25kg



FMY 14 P DRW BK 131.0640.710 £580



Maris

Pyrolytic















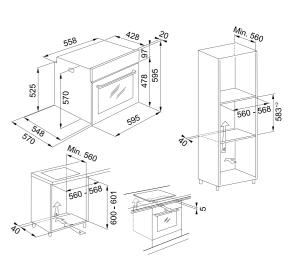




FMA 97 P XS 116.0606.100 £820



Type: Multifunction Energy efficiency class: A+ Maximum cavity capacity: 71 lt Control panel: White LED display with push-pull knobs Number of functions: 9 Door: Smooth2close Inner door: Full glass Equipment: 2 wire shelves (1 level partial), 1 baking tray, 1 deep tray Notes: Pyrolytic self-cleaning system









Maris















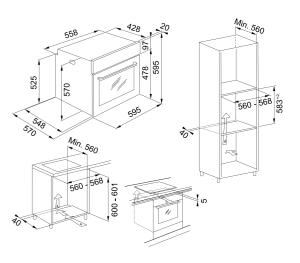




Maris FMA 86 H X S 116.0606.097 £695



Type: Multifunction Energy efficiency class: A Maximum cavity capacity: 71 It
Control panel: Digital white display
with protruding knobs Number of functions: 8 Door: Smooth2close Inner door: Full glass Equipment: 2 wire shelves (sliding shelves optional), 1 baking tray, 1 deep tray
Notes: Steam cleaning system



Maris Combi Oven





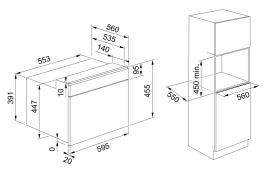








Type: Multifunction Maximum cavity capacity: 40 lt Control panel: LED white display with push-pull knobs Number of functions: 7 Door: Smooth2close Inner door: Full glass Equipment: 360Ømm Glass turntable, 1 wire shelf, 1 baking tray, 1 coverplate









Mythos Coffee Machines

Coffee time!



Let the aroma of freshly ground coffee beans help you start the morning right. With the Franke Mythos Coffee Machines, craft your coffee exactly as you like, always to a barista's standard. Whether that's a quick espresso or a silky cappuccino, the choice is yours. In a hurry? Worry not, the self-cleaning function will look after clean-up. The machines' pure and minimalist design, which comes in both sleek stainless steel and black stainless steel, also integrates seamlessly with our exclusive Mythos range, making your kitchen complete.





Stainless Steel

A statement of taste

Perfect built-in installation and unique stainless-steel frame and black finish or total black to match the Mythos product line in gallery installation

A coffee that is truly yours

- Up to 2 cups to be placed under the spouts at the same time
- Adjustable coffee quantity: 5 sizes (espresso, small cup, medium cup, large cup, mug)
- Settable coffee taste (extra mild, mild, standard, strong or extra-strong)
- Adjustable coffee temperature (low, medium and high)
- Adjustable density of cappuccino foam

An energy booster and saver

Energy saving through the programmable automatic shutdown

Auto-start and shutdown function to schedule the time the machine will work or switch off automatically

It looks after you and itself

Easy to clean, thanks to automatic system rinsing and descaling functions

- Automatic rinsing of the system: every time the product is switched on or off
- Automatic descaling

All prices are inclusive of VAT www.franke.com 284

Mythos Coffee Machines





285







Stainless Steel



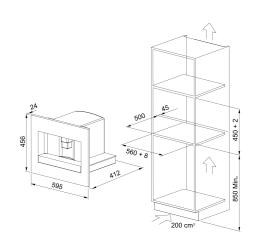
Mythos Coffee Machine FMY 45 CM XS 131.0627.473 £2350



Accessory: Descaler Kit 112.0639.719 £XX

Features:

Electronic Touch, White display Capacity of Water Tank: 1.8 Litres Capacity of Coffee Beans drawer: 200g N° of cup: 1 or 2



Accessory Drawer



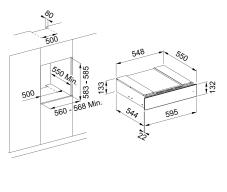




Mythos Coffee Machine Accessory Drawer FMY CMD XS
131.0691.007

131.069 **£684**





Coffee Accessories Kit



1. Coffee beans holders















hold sugar/tea bags etc

Mythos Wine Cooler



The ideal storing environment for your wine collection which integrates into the beauty of your own kitchen. The optimal conditions usually exclusively guaranteed by an underground cellar are now akin of those our Mythos Wine Cooler can provide, with the noticeable advantage of offering you the chance to have up to 24 of your favourite bottles always at hand.

A Wine Cooler like no other

The Mythos Wine Cooler temperature can be set from 4° to 18°, ensuring your wine collection is maintained to perfection. Keeping the characteristics of your wine intact, the Anti-UV glass filters enough light through to ensure optimal preservation. The electronic display allows the temperature to be visable at all times and the LED light perfectly highlights every detail, while the 3 sliding premium oak built-in shelves bring elegance to your wine collection.







Stainless Steel

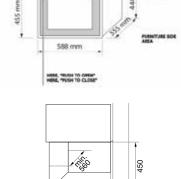


Mythos Wine Cooler FMY 24 WCR XS UK 131.0690.765 £2300



Features:

24 bottle capacity
Push-Push lateral door opening
3 sliding shelves
Shelves in oak wood
Temperature range: 4° - 18°
Internal electronic display
LED light
Anti-UV glass



min. 560









Mythos Wine Cooler Accessory Drawer FMY 14 WCRD X 131.0691.006







Wine Accessories Kit





1. Blade corkscrew

- 3. Wing corkscrew
- Wing corkscrew
 Sommelier corkscrey
- 5. Wine drip ring
- 6. Champagne bottle cap
- 7. Wine pourer cap
- 8. Wine aerator pourer





Gas

Hobs

291293

Mythos Gas Hobs Maris Gas on Metal

Mythos Gas Hobs









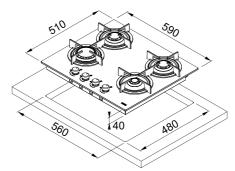






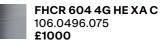
FHCR 604 4G HE BK C 106.0374.280 £650

Type: Gas on Glass Width 60cm **Burner/Heating zones 4** Cast iron grilles Integrated electronic ignition Safety valve



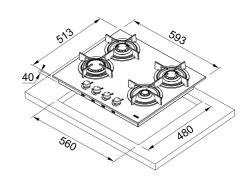






106.0496.075 £1000

Type: Gas on Metal Width 60cm **Burner/Heating zones 4** Cast iron grilles Integrated electronic ignition Safety valve













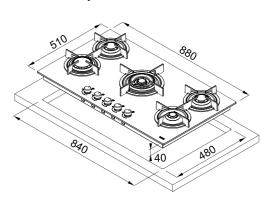






FHCR 905 4G TC HE BK C 106.0496.077 £850

Type: Gas on Glass Width 88cm **Burner/Heating zones 5** Cast iron grilles Dual crown Integrated electronic ignition Safety valve

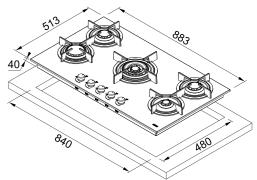






FHCR 905 4G HE XA C 104.0374.288 £1285

Type: Gas on Metal Width 88cm **Burner/Heating zones 5** Cast iron grilles Dual crown Integrated electronic ignition Safety valve



291

MARIS

Maris Gas on Metal





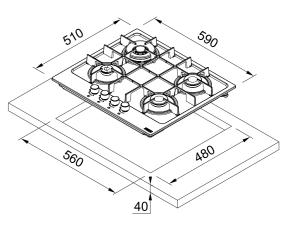






FHMA 604 DC MB C 106.0670.112 £615

Type: Gas on Metal
Width 60cm
Burner/Heating zones 4
Cast iron grilles
Dual crown
Integrated electronic ignition
Safety valve







Ġ,

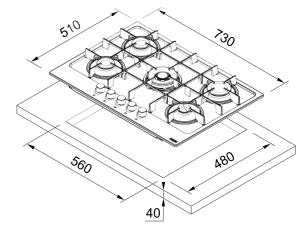
X





FHMA 755 4G DC MB C 106.0670.113 £715

Type: Gas on Metal
Width 73cm
Burner/Heating zones 5
Cast iron grilles
Dual crown
Integrated electronic ignition
Safety valve





Induction

297 299 Mythos induction Maris induction



Mythos

Induction



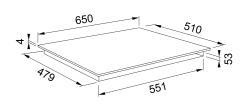












Type: Electric
Technology: Induction
Controls: LCD Touch control
Number of heating zones: 8-Flexi full
User interface: Text assisted white display
Number of sliders: 1
Functions: 19
Cook assist functions: 63
FlexPro zone: Yes
Power level: 18+ booster
Number of boosters: 8

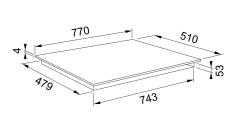












Type: Electric
Technology: Induction
Controls: LCD Touch control
Number of heating zones: 8-Flexi full
User interface: Text assisted white display
Number of sliders: 1
Functions: 19
Cook assist functions: 63
FlexPro zone: Yes
Power level: 18+ booster
Number of boosters: 8


Maris

Induction



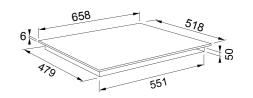












Type: Electric
Technology: Induction
User Interface: 4 sliding touch control
Number of cooking zones: 4
User interface: Red digital display
Number of sliders: 4
Power level: 18+ booster
Child lock: Yes

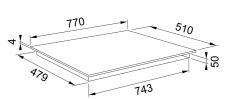












Type: Electric
Technology: Induction
User Interface: 7 Segments, direct touch
Number of cooking zones: 4
User interface: Red digital display
Number of sliders: 4
Power level: 18+ booster
Child lock: Yes



Waste Manage ment Systems

303305307

Additional Accessories
Waste Sorter Bins
Waste Disposal Units



Additional Accessories



Franke innovation doesn't end with sinks and taps.

We strive to make your life easier in every aspect of your kitchen with a range of convenient and practical kitchen solutions. From dealing with unsightly household waste in a hygienic manner to effortlessly sorting waste for recycling, they are designed to save time and to incorporate kitchen essentials discreetly into kitchen units, so that you can maintain a clean, uncluttered kitchen.



Tap Brace

Connects the tap to the worktop for extra support. Variable collar fits on any model of tap. Can be used on any stainless steel inset sink.

FUN 133.0026.896 £18



Naste Bin

Inset stainless steel system with a 12 litre polyethylene container. Sits flush with worktop with cover to keep odours sealed inside.

FUN 134.0035.042 £338



Waste Disposal Unit Extended Flange

An extended flange is available from service agents at extra cost if required when fitting to ceramic sinks.

Please note:

Overflow connector required when fitting WDU in main bowl.

FUN 112.0489.809 £48

Note:

WDU Chrome Airswitch Button supplied with all Continuous Feed Waste Disposal models.

Decor Steel and Matt Black Airswitch Button now available as a spare from www.central-servicesuk.co.uk

FUN 133.0573.849 £29

Carbon Filters for Hoods

Carbon Filters increase filtration efficiency and are required on all recycling hood units. Used to catch unwanted odours, they are supplied in either circular or square format, depending on the model of your hood. Please check models for correct configuration.

FILTER	FUN NUMBER	RRP (Inc. VAT)
Α	112.0339.360	£108
В	112.0016.755	£26
С	112.0543.478	£258
D	112.0016.756	£26
E	112.0512.466	£30
F	112.0547.940	£325
G	112.0548.447	£172
Н	112.0548.448	£221
1	112.0262.703	£235
J	112.0542.064	£56
K	112.0470.631	£50
L	112.0067.942	£26
M	112.0017.979	£26
N	112.0684.123	£41

PRODUCT	FUN NUMBER	RRP (Inc. VAT)
Optional Remote Control	112.0174.991	£59

Waste Sorter Bins





Fitting neatly into most standard cabinets, Franke Waste Sorters feature separate plastic containers to sort domestic waste into different categories such as food, cans, plastic and paper. A lid closes over the bins to contain any odours. Franke Waste Sorters are the convenient alternative to the conventional waste bin.


Standard door systems

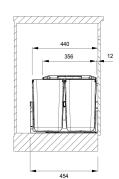
The Franke 300 Series Sorter Systems are a useful addition to any kitchen with standard doors, fitting neatly into 450mm and 600mm kitchen base units. Each bin has a handle that can also be used to secure waste bags. The roll-out carrier is fully waterproof, simple to dismantle and easy to clean.



Sorter 300-45 Duo Minimum Cabinet Width 450mm Bin 2x22L

FUN 121.0150.144 £359











Sorter 300-45 Trio Minimum Cabinet Width 450mm Bin 1x22L 2x10L

FUN 121.0150.145 £374

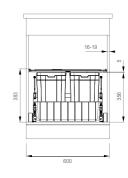







Sorter 300-60 Duo Minimum Cabinet Width 600mm Bin 2x22L

FUN 121.0150.143 £374








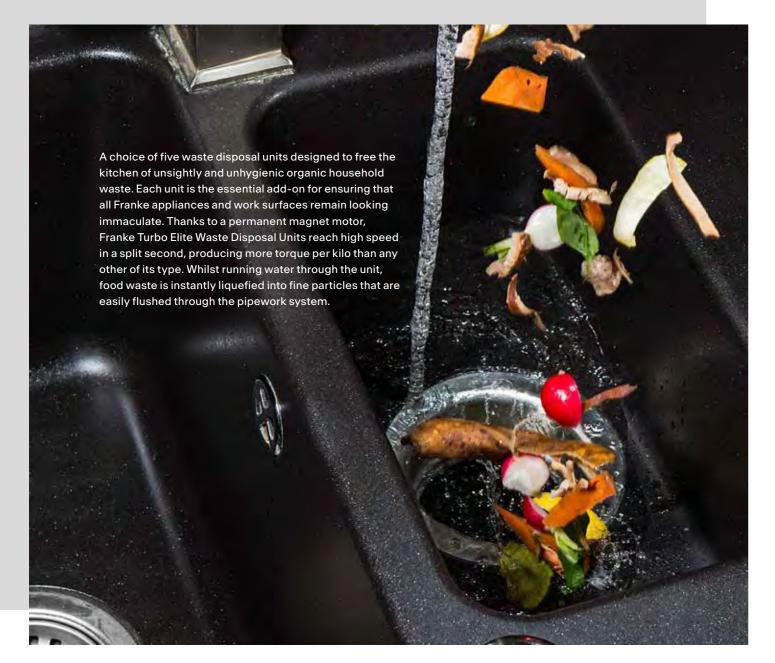
Sorter 300-45 Trio Minimum Cabinet Width 600mm Bin 1x22L 2x10L

FUN 121.0150.146 £388





Waste Disposal Units



NB. Ensure WDU dimensions can be accommodated within the specified cabinet width.



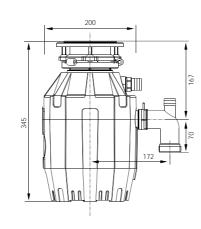


Waste Disposal Unit Turbo Elite TE-50

Feed Continuous
Motor Horsepower 0.5 HP
Motor Spped RPM 2600
Motor Type High Torque Dual Magnetic
Air Switch Integral

Mounting System Professional 3-bolt

FUN 134.0473.235 £354





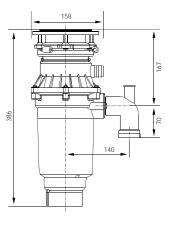


Waste Disposal Unit Turbo Elite TE-75S

Feed Continuous Motor Horsepower 0.75 HP Motor Spped RPM 2700 Motor Type High Torque Dual Magnetic Air Switch Integral

Air Switch Integral
Mounting System Professional 3-bolt

FUN 134.0483.704 £398





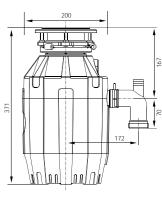




Waste Disposal Unit Turbo Elite TE-75

Feed Continuous Motor Horsepower 0.75 HP Motor Spped RPM 2700 Motor Type High Torque Dual Magnetic Air Switch Integral Mounting System Professional 3-bolt

FUN 134.0473.236 £445





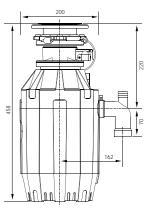




Waste Disposal Unit Turbo Elite TE-125BFeed **Batch**

Feed Batch
Motor Horsepower 1.25 HP
Motor Spped RPM 2800
Motor Type High Torque Dual Magnetic
Air Switch N/A
Mounting System Professional 3-bolt

FUN 134.0473.238 £496





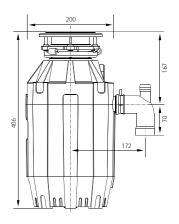




Waste Disposal Unit Turbo Elite TE-125

Feed Continuous
Motor Horsepower 1.25 HP
Motor Spped RPM 2800
Motor Type High Torque Dual Magnetic
Air Switch Integral
Mounting System Professional 3-bolt

FUN **134.0473.237** £552





Kitchen Solutions

311 315 All-In Andy Chef





Eight accessories, endless uses, fits any sink*



*Up to 540mm



Prepare

Using the bamboo board, telescopic bridge, strainer and collector bowls, All-In can help you:

- Chop vegetables and other ingredients
- Collect the cut food
- Collect peeling and deal with waste
- Store prepped ingredients in the fridge



Cook

The bridge, strainer bowls and foldable pad are really useful at the cooking stage and you can:

- Rest pots and pans on the bridge while filling them from the tap
- Use the strainer to drain pasta, or other ingredients
- Stand hot pans and dishes on the foldable pad to protect work surfaces



Clear

When it's time to wash up, the bridge, strainer bowls and foldable pad can also help you to:

- Drain glasses and dishes
- Drain cutlery and cooking utensils



Tidy


Once the washing up is finished, All-In can still help you to tidy everything away, whether it's to:

- Store cleaning items in the sink
- Keep all accessories together in the storage box
- Put everything away neatly in your kitchen cabinets

All-In is compatible with the following sinks:

Antea AZG Argos, AGX Ariane, ARX Basis BFG, Galassia GAX, Largo LAX Maris MRG, Maris MRX, Neptune NEX, Studio STX and Urban UBG

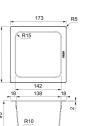


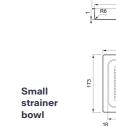





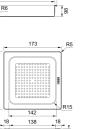


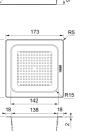


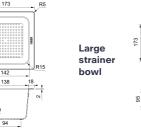




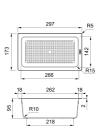


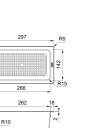






Foldable







All-In Set 1

112.0655.481


- Inox telescopic bridge
- Bamboo chopping board
- Large strainer bowl

£97



chopping

bowl



All-In Set 2

112.0655.482

- Inox telescopic bridge
- Bamboo chopping board
- Small strainer bowl
- Small collector bowl
- Bamboo bowl lid

£113




All-In Set 3

112.0655.483

- Inox telescopic bridge
- Bamboo chopping board
- Large strainer bowl
- Foldable silicone pad

£150






All-In Set 4

112.0655.488

- Inox telescopic bridge - Bamboo chopping board
- Small strainer bowl
- Small collector bowl
- Bambo bowl lid
- Foldable silicone pad

£161





All-In Set 5

112.0655.489

- Inox telescopic bridge
- Bamboo chopping board
- Large strainer bowl
- Small strainer bowl
- Small collector bowl
- Bamboo bowl lid
- Foldable silicone pad
- Storage box

£205



Andy Chef for Franke Box





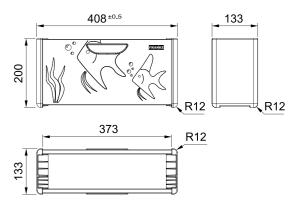
Dimensions 408x200x133mm
Elements:
Accessory holder in stainless steel
Walnut Wooden Chopping Board
Stainless Steel Strainer Bowl
Multi-functional Chef's Knife
Note: Compatible with all Franke Box sinks





Stainless Steel

Andy Chef 112.0619.946 £316



Accessories included







Wood Chopping Board



Stainless Steel Bowl



Multifunctional

The ideal solution to have all your accessories at your fingertips. Add the Andy Chef accessory set to your Franke Box sink and transform your sink into a perfect multifunctional area!







Franke UK Limited
West Park, MIOC
Styal Road
Manchester
M22 5WB
Phone +44 (0)161 436 6280
Fax +44 (0)161 436 2180
ks-info.gb@franke.com
www.franke.com